# Daikin Split Systems

**Ducted and Duct-Free Solutions for all your Construction Needs** 





# The Daikin Difference

# With passion and precision, Daikin is redefining how the world thinks about air conditioning.

Daikin Split Systems are a perfect fit for residential applications and are also used extensively in schools, universities, hospitals, nursing homes, hotels, office buildings, data rooms or churches and a multitude of other light commercial applications.

- Performance worldwide. Daikin has sold millions of systems in more than 45 countries, with the average system consistently up and running nearly 20 years after installation.
- The reliability of a single supplier. Recognized by technicians and customers worldwide for its outstanding service and support.

- Revolutionary technology for precise temperature control that constantly readjusts itself to the environment and changing occupancy.
- All Daikin AC systems employ inverter "variable speed" compressors and non-ozone depletion potential
   R-410A refrigerant, also optimizing energy conservation.
- Advanced Multi-Split Systems allowing up to 115 possible combinations with ducted or duct-free fan coils.
- Absolute Comfort® now available at every stage.

  Along with their technological and aesthetic sophistication,
  Daikin systems are backed by one of the best warranties in the industry.





# **A Powerful Product Portfolio**

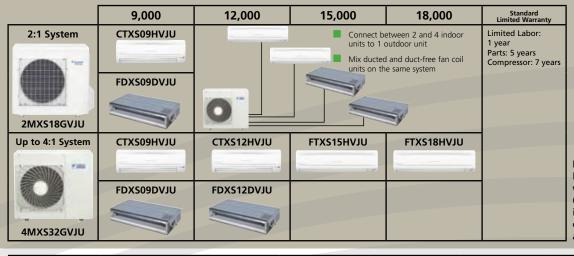
**Quaternity** 





	BTU/H	9,000	12,000	15,000	18,000	24,000	Standard Limited Warranty
Split	Wall mounted units Standard Efficiency	RX09FAVJU	RX12FAVJU	RX15FVJU SEER 13/HSPF 7.7	RX18FVJU SEER 13/HSPF 7.7		Limited Labor: 0 year Parts: 2 years Compressor: 6 years
Single	Wall mounted units High Efficiency	FTXS09HVJU  RXS09DAVJU  SEER 16/HSPF 8.8	RXS12DAVJU SEER 16/HSPF 8.8	RXS15DVJU SEER 17/HSPF 10.1	RXS18DVJU SEER 16.3/HSPF 9.1		Limited Labor: 1 year Parts: 5 years Compressor: 7 years
	Built-in Standard Efficiency	RXS09DAVJU SEER 13/HSPF 7.7	FDXS12DVJU RXS12DAVJU SEER 13/HSPF 7.7				Limited Labor: 1 year Parts: 5 years Compressor: 7 years

Multi Split





For each Single Split and Multi-Split Indoor unit, a wireless remote controller (type ARC433 or ARC452) is supplied as standard. An optional wired controller is also available (BRC944B2\_A08).

# **SkyAir Systems**

						also avallable
BTU/H	18,000	24,000	30,000	36,000	42,000	Standard Limited Warranty
Wall mounted unit	FAQ18PVJU	FAQ24PVJU	FTXS30HVJU	FTXS36HVJU		Limited Labor: 1 year Parts: 1 year Compressor: 6 years
A sailinn	FCQ18PVJU	FCQ24PVJU	FCQ30PVJU	FCQ36MVJU	FCQ42MVJU	1
4-way ceiling mounted cassette unit	-1	-1	-1	-1	-1	
	FHQ18PVJU	FCQ24PVJU	FCQ30PVJU	FHQ36MVJU	FHQ42MVJU	Frank
Ceiling suspended unit						
Outdoor unit	RZQ18PVJU	RZQ24PVJU	RZQ30PVJU	RZQ36MVJU	RZQ42MVJU	(Jan
SEER 13 HSPF 7.7	0	0	0	00	00	Standa Progra Cont (except FT
Outdoor unit	_		RXS30HVJU	RXS36HVJU		]
(For use with FTXS only)			SEER 17/HSPF 8.3	SEER 16.2/HSPF 8.3		



Standard 7-Day Programmable Controller (except FTXS models)

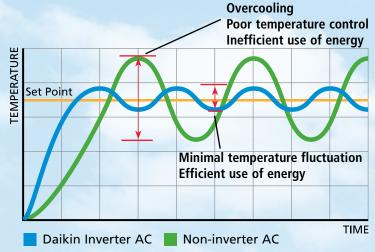


### **Intelligent to the Core**

Daikin develops and optimizes every component within our unique system, making sure each element works flawlessly with the next. Optimal performance is delivered from the time a project begins to the moment of experiencing Absolute Comfort. We use the most up-to-date technology to build products that not only elevate the level of high performance but are equipped with advanced built-in intelligence and flexibility.

#### What is it?

- Inverter technology can be compared to the technology in a car: "The harder you push the accelerator, the faster you go."
- An inverter unit will gradually increase the compressor speed based on the capacity needed to cool down or heat up the room.
- A system without inverter technology can be compared to turning on or off a lamp. Turning on this type of unit will start to run on full load.



#### Advantages of the inverter technology

- The system operates at the required capacity, delivering the amount of cooling or heating to maintain the desired comfort condition.
- Start-up time is reduced by one-third (compared to normal on/off units).
- Avoids cycling operation of the compressor, thus reduced costly current (amp) peaks.
- Minimizes temperature fluctuations.
- Reduces the energy consumption by one-third (compared to normal on/ off units).

### The Comfort of Choice













FTXS/CTXS

**FDXS** 

**FCO** 

**FAQ** 

**FHQ** 

#### **Smart installation**

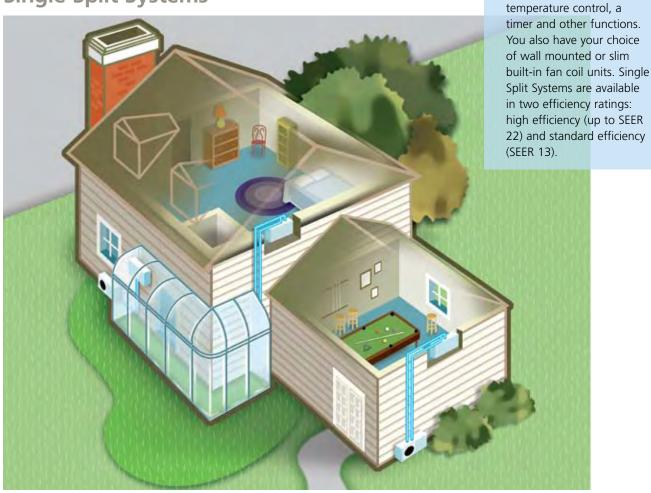
Instead of noisy compressors and large ductwork, Daikin uses a small, easily hidden outdoor unit and an easily connected pair of cooling lines. These lines open into a small three-inch opening through a wall or ceiling, connecting to an indoor unit.

#### **Long piping run**

The piping length varies according to the models. The maximum single longest line is 230 ft. for a maximum height difference of 164 ft.

# The Luxury of Choice.

### **Single Split Systems**



### **Multi-Split Systems**

Daikin's new generation 2-port and 4-port Multi-Split Systems are able to serve 2, 3 or 4 zones (rooms) from one of 115 possible combinations. Choices include: all wall mount units, all slim duct units or a combination of both. With energy efficiency up to SEER 19.5 and HSPF 9.5, these systems will enhance the comfort of any home and also be easier on the electric bills.



Whether planning an add-on or new construction, Daikin Single Split Systems will

keep you comfortable.
Wireless remote controllers
are standard on all of

our models and include

# **Comfort Within Your Reach**

### **Home Leave Operation**

With the FTXS/CTXS systems, you have the ability to record a favorite set temperature and air flow rate. The best part is retrieving them by a simple push of the HOME LEAVE button on your remote controller.

Another great advantage of this feature is its energy-savings mode. When sleeping or out of the house, speed can be set to its lowest setting, or set the temperature 3-5°F higher (cooling) or lower (heating) than normal.

#### Every day before leaving the house or going to bed...

- 1. Push the "HOME LEAVE" button and the air conditioner will adjust capacity to reach the selected preset temperature.
- 2. When you return or wake up, you will be welcomed by a comfortably air conditioned room.
- 3. Push the "HOME LEAVE" button to retrieve the initial setting.



#### Night-Se

Knows when you are sleeping, and gently raises or lowers the temperature just before the air conditioner stops.





Home Leave Operation



Wide-Angle

Gives you the widest airflow possible, no matter where the unit's located.



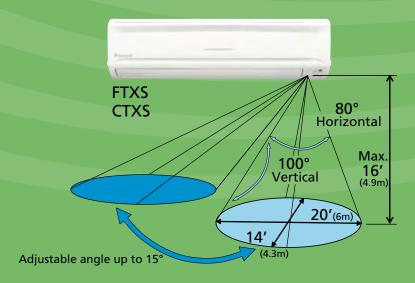
#### **Optional**

#### BRC944B2\_A08 Wired Remote Controller Features

Start / Stop
Operation Mode
Temperature Setting (18 - 32 °C, 64 - 90 °F)
One Time / Daily Timer
Fahrenheit or Celcius Temperature Display
Fan Speed
Airflow Direction

\* This wired remote controller can be used in conjunction with the factory supplied Wireless Controller for full access to the other applicable system features (such as Intelligent Eye, Night Set-Back etc.)

### **Intelligent Eye**





The Intelligent Eye is an infrared sensor with the ability to sense human movement in a room. When you are in the room, the air conditioner operates normally. If you leave the room for more than 20 minutes, the air conditioner automatically sets back the temperature by 3°F to reduce power consumption up to 20% in cooling mode and 30% in heating mode.

# **Priority Room Setting** (for Multi-Split systems only)

The indoor unit for which Priority Room Setting is applied takes priority in the following cases:

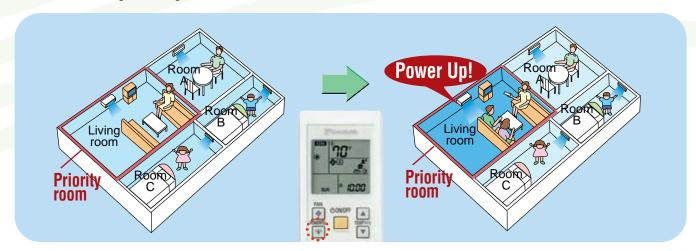
- Operation Mode Priority. The operation mode of the indoor unit which is set for priority room setting takes priority. The user can select a different operation mode from other rooms. However, these units enter standby mode until the priority room unit stops operating.
- **Priority during powerful operation.** If the indoor unit which is set for Priority Room Setting is operating at powerful mode, the capabilities of other indoor units will be somewhat reduced. Power supply gives priority to the indoor unit which is set for Priority Room Setting.
- **Quiet operation priority.** Setting the indoor unit to quiet operation will make the outdoor unit run quietly.

NOTE: To use Priority Room Setting, initial settings must be made when the unit is installed. Setting it in the guest or living room is convenient.



### Priority setting with inverter Powerful operation

When Inverter Powerful Operation is selected in the priority room, the indoor unit capacity in the priority room is increased by shifting capacity from units in other rooms. After 20 minutes, all units automatically return to their original settings.



- **Priority setting with Outdoor Unit Quiet Operation.** Priority-Room Setting also allows Outdoor Unit Operation to be selected by one command\* from the priority room.
  - \* If Priority-Room Setting has not been set, the Outdoor Unit Quiet Operation button must be pushed on the wireless remote controller of all indoor units operating at that time.

# Single Split Systems

# **Wall Mounted Indoor Units**





Combination of RXS15DVJU and FTXS15HVJU is Energy Star rated

	<b>Indoor Units — Wall</b>	Mou	nted Units				
	Model		FTXS09HVJU	FTXS12HVJU	FTXS15HVJU	FTXS18HVJU	FTXS24HVJU
	Refrigerant		R-410A	R-410A	R-410A	R-410A	R-410A
	Front Panel Color		Off-White	Off-White	Off-White	Off-White	Off-White
When connected	Cooling Capacity (min nom max.)	Btu/h	5,100/8,500/8,500	5,500/11,500/11,500	6,800/15,000/15,000	6,800/18,000/18,000	7,500/22,000/22,000
to RX Models	Heating Capacity (min nom max.)	Btu/h 5	5,100/10,000/10,000	5,500/11,500/11,500	6,800/18,000/21,200	6,800/21,600/24,000	7,500/24,000/25,400
When connected	Cooling Capacity (min nom max.)	Btu/h	4,400/8,500/9,500	4,800/11,500/11,500	3,200/15,000/15,000	3,200/18,000/18,000	3,200/22,000/22,000
to RXS Models	Heating Capacity (min nom max.)	Btu/h 4	4,400/10,000/11,000	4,800/11,500/11,500	3,200/18,000/21,200	3,200/21,600/24,000	3,200/24,000/25,400
	Moisture Removal	Pt/h	2.3	3.2	3.4	4.3	6.3
	Airflow-Wet (H/M/L)	cfm	246/197/148	242/195/148	519/436/353	549/476/402	536/473/409
	Airflow-Dry (H/M/L)	cfm	253/220/187	286/237/187	515/459/402	609/529/448	586/532/477
	Sound Pressure Level - Cooling (H/M/L)	dB(a)	38/32/25	40/33/26	45/41/36	45/41/36	46/42/37
	Sound Pressure Level - Heating (H/M/L)	dB(a)	38/33/28	39/34/29	44/40/35	44/40/35	46/42/37
	Condensate Drain Connection (O.D.)	in.	φ 11/16	φ11/16	¢ 11/16	φ 11/16	Φ11/16
	Dimensions (H x W x D)	in.	<b>─</b> 10 3/4 x 30 7/	8 x 7 11/16 —	<b>←</b>	- 11 7/16 x 41 5/16 x 9 3/8	<del></del>
	Weight	lbs.	16.6	16.6	26.5	26.5	26.5
	Wireless Remote Controller (standard	d)	ARC452A7	ARC452A7	ARC452A9	ARC452A9	ARC452A9
	Wired Remote Controller (optional) w	ith 26 ft. cable	BRC944B2_A08	BRC944B2_A08	BRC944B2_A08	BRC944B2_A08	BRC944B2_A08
	Optional Condensate Pump		DACA-CP1-1	DACA-CP1-1	DACA-CP1-1	DACA-CP1-1	DACA-CP1-1



# **Outdoor Units**

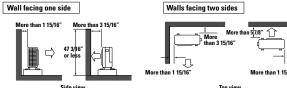
- RX/RXS
- Outdoor unit with sound set back
- R-410A precharged for piping length up to 33 ft.
- Reliable and unique Daikin Swing Compressor
- Compact and lightweight design

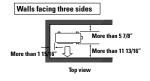


<b>Outdoor Units - Sta</b>	anda	rd Efficiency				
Model		RX09FAVJU	RX12FAVJU	RX15FVJU	RX18FVJU	RX24FVJU
Capacity	Btu/h	9,000	12,000	15,000	18,000	24,000
Casing Color		Ivory White	Ivory White	Ivory White	Ivory White	Ivory White
Power Source		1ph 208/230V 60Hz	1ph 208/230V 60Hz	1ph 208/230V 60Hz	1ph 208/230V 60Hz	1ph 208/230V 60Hz
Max. Fuse Size	Amps	15	15	20	20	20
Compressor Type		◆		Hermetically sealed swing t	type compressor ———	<b>&gt;</b>
Compressor Motor Output	W	600	600	1,500	1,500	1,900
Energy Efficiency	SEER	13	13	13	13	13
Energy Efficiency	HSPF	7.7	7.7	7.7	7.7	7.7
Power Consumption-Cooling	W	810	1,310	1,320	1,710	2,555
Power Consumption-Heating	W	1,080	1,060	1,690	2,160	2,805
Operating Current-Cooling	Α	4.38	5.87	5.83	7.49	11.15
Operating Current-Heating	Α	5.03	5.02	7.4	9.4	12.23
Sound Pressure Level (cooling/heating)	dB(A)	48/49	49/51	51/51	51/51	54/54
Dimensions (H x W x D)	in.	<b>←</b> 21 5/8 x 30	1/8 x 11 1/4	<b>←</b>	— 28 15/16 x 32 1/2 x 11	13/16
Weight	lbs.	74	80	117	117	121
Operating Range-Cooling (outdoor-db)	) °F	14-115	14-115	14-115	14-115	14-115
Operating Range-Heating (outdoor-db	) °F	5-77	5-77	5-77	5-77	5-77
Pipe Connections-Liquid (flare type)	in.	<sup>♦</sup> 1/4	Ф 1/4	Φ 1/4	Ф 1/4	Φ 1/4
Pipe Connections-Gas (flare type)	in.	ф 3/8	∮ 3/8	Ф 1/2	Φ 1/2	
Refrigerant Charge	lbs.	1.76	2.2	3.75	3.75	3.75
Piping Length (no add'l refrigerant)	ft.	33	33	33	33	33
Max. Height Difference	ft.	49	49	66	66	66
Refrigerant		R-410A	R-410A	R-410A	R-410A	R-410A

Outdoor Units -	Hiah Eff	iciency				
Model	9	RXS09DAVJU	RXS12DAVJU	RXS15DVJU	RXS18DVJU	RXS24DVJU
Capacity	Btu/h	9.000	12.000	15.000	18.000	24.000
Casing Color		Ivory White	Ivory White	Ivory White	Ivory White	Ivory White
Power Source		1ph 208/230V 60Hz	1ph 208/230V 60Hz	1ph 208/230V 60Hz	1ph 208/230V 60Hz	1ph 208/230V 60Hz
Max. Fuse Size	Amps	15	15	20	20	20
Compressor Type		+	He	ermetically sealed swing typ	e compressor	
Compressor Motor Output	W	600	600	1,500	1,500	1,900
Energy Efficiency	SEER	16.0	16.0	17.0	16.3	15.0
Energy Efficiency	HSPF	8.8	8.8	10.1	9.1	9.2
Power Consumption-Cooling	W	730	1,190	1,190	1,550	2,315
Power Consumption-Heating	W	1,030	960	1,530	1,960	2,545
Operating Current-Cooling	Α	3.93	5.33	5.3	6.79	10.1
Operating Current-Heating	Α	4.8	4.6	6.7	8.5	11.1
Sound Pressure Level (cooling/ho	eating) dB(A)	48/49	49/51	51/51	51/51	54/54
Dimensions (H x W x D)	in.	<b>←</b> 21 5/8 x 30	1/8 x 11 1/4	<b>←</b>	28 15/16 x 32 1/2 x 1	1 13/16
Weight	lbs.	74	80	117	117	121
Operating Range-Cooling	outdoor °F DE	3 14-115	14-115	14-115	14-115	14-115
Operating Range-Cooling						
(with optional wind baffle)	outdoor °F DE	0-115	0-115	0-115	0-115	0-115
Operating Range-Heating	outdoor °F DE	5-77	5-77	5-77	5-77	5-77
Operating Range-Heating						
(with optional wind baffle)	outdoor °F DE	3 0-77	0-77	0-77	0-77	0-77
Pipe Connections-Liquid (flare	type) in.	¢ 1/4	<b>♦ 1/4</b>	♦ 1/4	Φ 1/4	ø 1/4
Pipe Connections-Gas (flare ty	pe) in.	ø 3/8	¢ 3/8	<b>♦ 1/2</b>		¢ 5/8
Refrigerant Charge	lbs.	1.76	2.2	3.75	3.75	3.75
Max. Piping Length	ft.	65	65	98	98	98
Piping Length (no add'l refrige		33	33	33	33	33
Max. Height Difference	ft.	49	49	66	66	66
Refrigerant		R-410A	R-410A	R-410A	R-410A	R-410A

#### RXS09/RXS12 installation space





# Single Split Systems

### **Slim Duct Built-in Indoor Units**



ARC

### **FDXS Slim Duct Built-In Units**

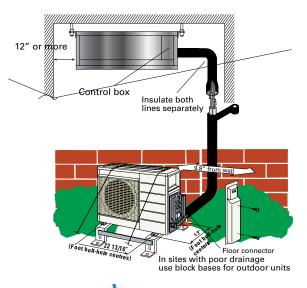
- Low profile (less than 8" height)
- Low sound level
- External Static Pressure up to 0.12"
- Bottom or rear suction
- Home-leave temperature set-back operation
- Powerful mode rapid cooling or heating



Indoor Units — Slim Duct Built-In Units							
Model		FDXS09DVJU	FDXS12DVJU				
Refrigerant		R-410A	R-410A				
Cooling Capacity Min Nom Max.	Btu/h	4,400/8,500/8,500	4,800/11,500/11,500				
Heating Capacity Min Nom Max.	Btu/h	4,400/10,000/10,000	4,800/11,500/11,500				
Energy Efficiency	SEER	13.0	13.0				
Energy Efficiency	HSPF	7.7	7.7				
Moisture Removal	Pt/h	2.5	4				
Airflow-Dry and Wet H/M/L	cfm	305-280-260	305-280-260				
Sound Pressure-Cooling H/M/L	dB(a)	35/33/31	35/33/31				
Sound Pressure-Heating H/M/L	dB(a)	35/33/31	35/33/31				
Condensate Drain Connection O.D.	in.	φ 1-1/32	Φ 1-1/32				
Dimensions (H x W x D)	in.	<b>₹</b> 7 7/8 x 27	9/16 x 24 7/16				
Weight	lbs.	47	47				
Wireless Remote Controller (standar	rd)	ARC433A63	ARC433A63				
Wired Remote Controller (optional)	with 26 ft. cable	BRC944B2_A08	BRC944B2_A08				
Optional Condensate Pump		DACA-CP1-1	DACA-CP1-1				

Outdoor Units			
Model		RXS09DAVJU	RXS12DAVJU
Capacity	Btu/h	9,000	12,000
Casing Color		Ivory White	Ivory White
Power Source		1ph 208/230V 60Hz	1ph 208/230V 60Hz
Max. Fuse Size	Amps	15	15
Compressor Type		Hermetically sealed s	wing type compressor
Compressor Motor Output	W	600	600
Power Consumption-Cooling	W	730	1,310
Power Consumption-Heating	W	1,030	1,060
Operating Current-Cooling	Α	3.7	5.4
Operating Current-Heating	Α	4.1	4.1
Sound Pressure Level (cooling/heating)	dB(A)	48/49	49/51
Dimensions (H x W x D)	in.	<b>←</b> 21 5/8 x 30 1	/8 x 11 1/4
Weight	lbs.	74	80
Operating Range-Cooling (outdoor-db)	°F	14-115	14-115
Operating Range-Cooling (outdoor-db)			
(with optional wind baffle)	°F	0-115	0-115
Operating Range-Heating (outdoor-db)		5-77	5-77
Operating Range-Heating (outdoor-db)			
(with optional wind baffle)	°F	0-77	0-77
Pipe Connections-Liquid (flare type)	in.	ф 1/4	¢ 1/4
Pipe Connections-Gas (flare type)	in.	Ф 3/8	¢ 3/8
Refrigerant Charge	lbs.	1.76	2.2
Max. Piping Length	ft.	65	65
Piping Length (no add'l refrigerant)	ft.	33	33
Max. Height Difference	ft.	49	49
Refrigerant		R-410A	R-410A







# Simple Installation

At Daikin, we're not just concerned with how comfortable the air conditioner makes you feel — but how comfortable you feel about the air conditioner itself. Instead of large condensing units with noisy compressors and large duct work, Daikin systems are comprised of small, easily located outdoor units and a connected pair of refrigerant lines. These lines slide into a small 3-inch opening through a wall or ceiling connecting to a wall-mounted or a slim built-in indoor unit.

There are few electrical connections to make, so your contractor can install your system in a minimal amount of time — in many cases, on average, in a single day's work. The compact and lightweight design, combined with the long, flexible piping and wiring, make installation a snap.



# **#Quater**

Quaternity incorporates extensive technological innovations giving features and benefits that deliver a solution significantly superior to a traditional "mini split" system. The system delivers one of the highest efficiencies on the market, with added features such as being able to set and monitor relative humidity, an integrated air cleaner module, and an excellent range of cooling and heating capacities. Quaternity represents a solution offering complete peace of mind.

#### Dehumidifying **Function**

Set your preferred humidity set-point for your optimum comfort and Quaternity will do the rest.

#### Cleaner Air

Daikin's advanced Flash Streamer air purifying unit effectively eliminates all unpleasant odors, such as cooking odors, pet odors, cigarette smoke, allergens, viruses and bacteria.

#### **User Friendly**

Take advantage of the simple to use Wireless Remote Controller and abundance of functions to set your Quaternity System exactly to your liking.

#### **Energy Savings**

Operate Quaternity with the comfort of knowing its **INVERTER** compressor and innovative technology is one of the most energy efficient systems available on the market today.





**FTXG** 











Quaternity units are ARI 210/240 performance certified and have earned the Energy Star label

#### Industry First!

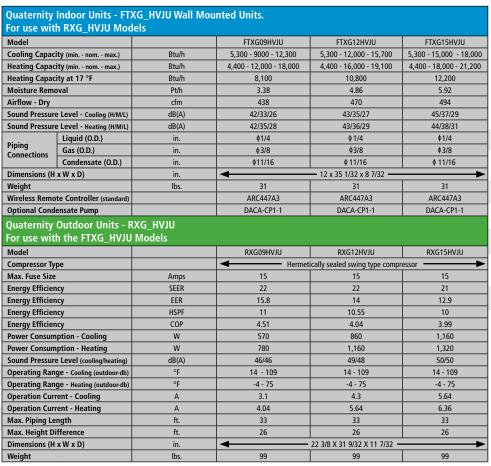
Heat pump systems have evolved in recent times and now provide an effective solution for cooling and heating, giving you the ability to control the temperature all year round.

There is more than just a pleasant temperature needed to enjoy a comfortable indoor climate. Precise adjustment of the humidity level in a room is also of prime importance. However, this has not been possible with conventional air conditioners.

#### Until now ...

Daikin's new Quaternity split air conditioning unit, with its unique system, can dehumidify and purify the indoor air all at the same time. The ideal solution for ideal living comfort in all seasons. Perfect, just the way you like it.

- Up to SEER 22 and EER 15.8, one of the highest energy efficiencies in the market
- Ability to dehumidify to a relative humidity set-point (RH%)
- "Flash Streamer" air cleaner for improved IAQ
- Simple to use wireless infra-red remote controller shows ambient temperature and room temperature
- Comfort and sound set-back ability
- Quiet operation
- **Excellent delivered capacity**





#### Introducing Pichon-Kun

A mascot that represents Daikin's innovative thrust into the future. Created in Japan, this dew droplet represents the fresh, natural, and eco-friendly nature of Daikin's products.



	High Energy Efficiency and Low Estimated National Average Annual Operating cost*						
	9,000Btu/h Class	12,000Btu/h Class	15,000Btu/h Class				
SEER	22	22	21				
EER	15.8	14	12.9				
Cooling cost	\$44	\$59	\$77				
HSPF	11	10.55	10				
СОР	4.51	4.04	3.99				
Heating cost	\$157	\$246	\$346				

\* All data is based on ARI 210/240 performance values






All Quaternity systems qualify for the U.S. Governments Tax Rebate Stimulus package.

#### **DEHUMIDIFICATION**

#### without lowering the temperature

Dehumidification has many beneficial effects on comfort levels. During the summer, where there is an infiltration of high humidity ambient air, even during mild ambient conditions, the room can feel very hot and stuffy. With "Quaternity controlled dehumidification" the system controls the indoor humidity level by mixing the cool dry air with warm air via its intelligent indoor heat exchanger technology. Also, this feature prevents inefficient overcooling, which helps to save on energy use.



cold sensation





The evaporator of the indoor unit is divided into two sections and solenoid valves are provided in between. In cooling mode, the expansion valve between the condenser and the evaporator works to send low-pressure refrigerant to the indoor side, but in Quaternity Dry Operation, the expansion valve is kept open and a part of the indoor unit is used as a condenser by working the solenoid valve.

# \*Quaternity

:: flash streamer
ONLY BY DAIKIN

# Purifies and removes allergens from the air

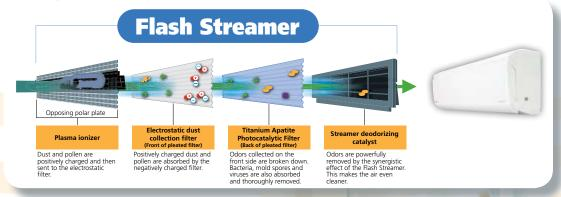
#### Increased indoor air quality with Daikin Flash Streamer technology

Flash Streamer technology is proven to deliver over 1,000 times faster purification versus normal "plasma" type systems.

Air is a transportation device for microorganisms which can cause infections or allergic reactions. A method to reduce the effect of microorganisms is to reduce the amount of time a person is exposed to them. This can be achieved with filtration but sometimes the wrong type of filtration can act as a breeding ground for the microorganisms. This is why Quaternity uses a multi-stage filtration and air cleaning system which incorporates the "Flash Streamer" to break down and decompose the microorganisms in a timely manner.

#### Did you know?

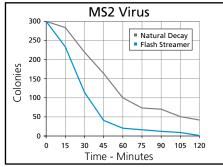
Using both the Flash Streamer and Titanium Apatite filter together produces a photocatylist two times more powerful than direct UV light.



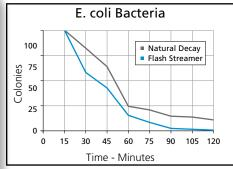
#### How is Quaternity Air Purification done?

The multi layered air purifying function powerfully decomposes and removes molecules of allergens and odors. In the indoor unit, the air will be filtered out of dust and pollen and the photocatalytic air purification filter will further decompose odors. The streamer discharges high energy electrons which analyzes, powerfully decomposes and removes molecules of allergens, odors, unwanted bacteria, and other hazardous chemical material by collision with high-speed electrons discharged from streamer unit.

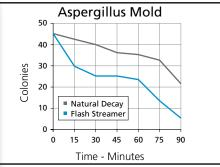
Independent laboratory testing was conducted on the Flash Streamer module in the United States showing the following results:



The MS2 coliphage was used to simulate a virus; this is an extensively studied method and is used as an indictor of a virus survival. It was released into the space and the Flash Streamer was activated. This was then compared to the same concentration of MS2 and the decomposition with natural ventilation. Within 120 minutes, 95.2% reduction compared to natural ventilation was observed.



The same test was carried out for E. coli and a reduction rate of 91% was realized.



The mold Aspergillus which grows in high moisture climates was tested with the same method and achieved a reduction rate from natural ventilation of 75% over a 90 minute period.

# **Advanced functions**



#### Comfortable mode

In heating mode, the warm air is directed straight downward to your feet. In cooling mode, the cool air descends from the ceiling gradually throughout the entire room. The comfortable mode prevents air from blowing directly on the skin, which provides a gentle and comfortable environment.





class!



#### Cooling breeze operation

The outflow sways gently up and down in a 1Hz rhythm. This frequency provides a comfortable cool breeze that feels natural and makes the room feel cool even though the temperature is set higher.

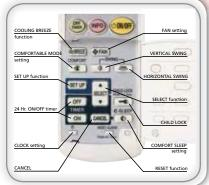


#### **Comfort sleep operation**

This feature controls the indoor temperature while you are asleep, helping to produce the pattern of body temperatures most conducive to restful sleep.

The comfortable sleep program controls the temperature in a V-shaped pattern. (Assuming 6 hours of sleep)







#### Air purifying operation

The air purifying function can be used alone or in combination with heating or cooling operation. It effectively cleans the air, eliminating microorganisms as well as unpleasant odors.



#### Temperature and humidity level information display

Using the INFO button on the remote control, you can display the current indoor temperature and humidity level. The display serves as a reference during humidifying or dehumidifying operation and allows detailed checking of the humidity level to help you prevent mold or dust mite proliferation.



#### Countdown off timer

Set the time until Quaternity will switch off (up to 9  $\mbox{$\frac{1}{2}$}$  hours earlier) with the touch of a single button.



#### Child proof lock

This function allows to lock the operation of the system by pressing a button on the remote control. The setting is controlled using the SET UP button.



#### Multi-colored indicator

The color of the indicator lamp on the indoor unit changes to match the current operating mode. It always shows the current mode even when operation is set to automatic.

#### **Function List**

#### Humidity Contro

- Dehumidification function
- Dry cooling operation

#### Comfortable Airflow

- Cooling breeze operation
- Comfortable mode
- Power-airflow dual flaps
- Wide-angle louvers
- Vertical auto-swing (up and down)
- Horizontal auto-swing (left and right)
- 3-D airflow

#### **Comfort Contro**

- Comfort sleep operation
- Auto fan speed
- Indoor unit quiet operation
- Automatic operation

#### Lifestyle Convenience

- Multi-colored indicator
- Monitor brightness setting
- Temperature & humidity level information display
- Child proof lock
- Inverter powerful mode
- Indoor unit on/off switch

#### Cleanlines

- Air purifying operation
- itanium apatite photocatalytic air-purifying filter
- Air supply filter
- Flash streamer air purifying
- Mold proof air filter
- Wipe-clean flat panel
- Filter cleaning indicator
- Mold proof stick

#### Timers

- Countdown off timer
- 24-hour on/off timer
- Night set mode

#### Worry Free

- Auto-restart after power failure
- Self-diagnosis with digital display
- Anticorrosion treatment of outdoor heat exchanger fins











2MX

4MXS

# **Savings on Every Level**

A Daikin Multi-Split System can serve from two to four rooms using only one outdoor unit, and allows individual control of the air conditioning in each room.

On top of the savings generated from the flexibility of Daikin's Multi-Split systems, further cost reductions are achieved from the energy efficient benefits of Daikin's Inverter Technology offering outstanding energy efficiency with SEER ratings up to 19.5.


# **Flexible Product Range**

Select from Daikin's extensive range of wall-mounted or ducted indoor fan coil units to cool or warm your home.

The flat panel design of the wall-mounted units will complement your interior decor, while the slim shape of the ducted units are barely noticeable when installed in a ceiling.

# 2 zones, 3 zones or 4 zones

#### **Indoor Units — Slim Duct Built-In Units** Model FDXS09DVJU FDXS12DVJU Refrigerant R-410A R-410A Rated Capacity\* Nom. Btu/h 9kBtu/h Class 12kBtu/h Class Moisture Removal Pt/h 2.5 Airflow-Dry and Wet (H/M/L) cfm 305-280-260 305-280-260 Sound Pressure-Cooling (H/M/L) dB(A) 35/33/31 35/33/31 Sound Pressure-Heating (H/M/L) dB(A) 35/33/31 35/33/31 Condensate Drain Connection (O.D.) in. \$ 1-1/32 φ 1-1/32 Dimensions (H x W x D) - 7 7/8 x 27 9/16 x 24 7/16 in. Weight lbs. 47 47 Wireless Remote Controller (standard) ARC433A63 ARC433A63 Wired Remote Controller (optional) with 26 ft. cable BRC944B2 A08 BRC944B2 A08 **Optional Condensate Pump** DACA-CP1-1 DACA-CP1-1



<b>Indoor Units — Wal</b>	Mou	nted Units			
Model		CTXS09HVJU	CTXS12HVJU	FTXS15HVJU	FTXS18HVJU
		Cooling Heating	Cooling Heating	Cooling Heating	Cooling Heating
Refrigerant	Туре	R-410A	R-410A	R-410A	R-410A
Front Panel Color		Off-White	Off-White	Off-White	Off-White
Rated Capacity* Nom.	Btu/h	9kBtu/h Class	12kBtu/h Class	15kBtu/h Class	18kBtu/h Class
Moisture Removal	Pt/h	n/a	n/a	3.4	4.3
Airflow H/M/L	cfm	388/335/283 400/357/314	388/335/283 400/357/314	519/436/353 515/459/402	549/476/402 609/529/448
Sound Pressure Level (H/M/L)	dB(A)	44/40/35 44/39/34	45/41/36 45/40/35	45/41/36 44/40/35	45/41/36 44/40/35
Condensate Drain Connection (O.D.)	in.	ф 11/16	ф 11/16	Ф 11/16	Ф 11/16
Dimensions (H x W x D) in.		<b>◄</b> 11-7/16x31	-5/16x9-3/8	11-7/16x41	I-5/16x9-3/8
Weight	lbs.	29	29	38	38
Wireless Remote Controller (standar	d)	ARC452A9	ARC452A9	ARC452A9	ARC452A9
Wired Remote Controller (optional) v	vith 26 ft. cable	BRC944B2_A08	BRC944B2_A08	BRC944B2_A08	BRC944B2_A08
Optional Condensate Pump		DACA-CP1-1	DACA-CP1-1	DACA-CP1-1	DACA-CP1-1

Outdoor Units				
Model		2MXS18GVJU	4MXS32GVJU	
Capacity* Nom.	Btu/h	18,000 Btu/h Class	32,000 Btu/h Class	
Casing Color		Ivory White	Ivory White	
Power Source		1ph 208-230V 60Hz	1ph 208-230V 60Hz	
Max. Fuse Size	Amps	20	20	
Starting Current (208/230V)	Amps	9.1/8.3	15.3/13.8	
Compressor Type		Hermetically Sealed Swing Type	Hermetically Sealed Swing Type	
Compressor Motor Output	W	1,380	1,920	
Power Consumption-Cooling	W	Refer to Engineering Data	Refer to Engineering Data	
Power Consumption-Heating	W	Refer to Engineering Data	Refer to Engineering Data	
Operating Current-Heating	Α	Refer to Engineering Data	Refer to Engineering Data	
Operating Current-Heating	Α	Refer to Engineering Data	Refer to Engineering Data	
Sound Pressure Level (Cooling/Heating	) dB(A)	50/51	52/54	
Dimensions (H x W x D)	in.	28-15/16x32-1/2x11-13/16	30-5/16x35-7/16x12-5/8	
Weight	lbs.	139	168	
Operating Range-Cooling (outdoor-db)	°F	14-115	14-115	
Operating Range-Heating (outdoor-db)	°F	5-60	5-60	
Pipe Connections-Liquid (flare type)	in.	♦ 1/4x2	♦ 1/4x4	
Pipe Connections-Gas (flare type)	in.	ф 3/8x2	φ 3/8x1, φ 1/2x1, φ 5/8x2	
Refrigerant	Туре	R-410A	R-410A	
Refrigerant Charge	lbs.	5.73	6.83	
Max. Piping Length - Total	ft.	164	230	
Max. Piping Length - One Room	ft.	82	82	
Piping Length (no add'l refrigerant)	ft.	98.4	131.6	
Amount of Additional Charge	oz/ft	0.22	0.22	
Max. Installation Height Difference ft. (	btwn Indoor Unit & Outdoor Unit)	49.2	49.2	
	ft. (btwn Indoor Units)	24.6	24.6	

Notes: 1. For Capacity (\*) information refer to the Combinations on page 16

 $\ensuremath{\mathsf{2}}.$  The data listed is based on the following conditions:

Condition	Cooling	Heating
Indoor	80°FDB/67°FWB	70°FDB/60°FWB
Outdoor	95°FDB/75°FWB	47°FDB/43°FWB

CS302C71
CS301C71
ST301BA61
RP928B2S
RC944B2_A08

Certifified Effificiency Performance Values									
System	Combined With	Nominal Cooling Capacity	EER	SEER	Nominal Heating Capacity	СОР	Low Heating Capacity	СОР	HSPF
		Btu/h	95 °F		Btu/h	47 °F	Btu/h	17 °F	
	Non Ducted Indoor Unit	18,000	12.60	19.50	22,000	3.40	13,500	2.70	9.20
2MXS18GVJU	Ducted Indoor Unit	16,000	9.00	13.00	22,000	2.90	13,100	2.20	7.70
	Mixed Ducted and Non Ducted Indoor Unit	17,000	10.80	16.30	22,000	3.15	13,300	2.45	8.50
	Non Ducted Indoor Unit	30,600	10.30	17.60	32,000	3.40	22,200	2.30	9.30
4MXS32GVJU	Ducted Indoor Unit	29,000	8.40	13.30	30,400	3.00	21,000	2.10	7.90
	Mixed Ducted and Non Ducted Indoor Unit	29,800	9.35	15.25	31,200	3.20	21,600	2.20	8.60

Per AHRI, the certified ratings for variable-speed, multi-split systems are valid for all combinations of indoor units (based on combination types) with the specific outdoor unit listed above and in the AHRI Directory of Certified Equipment. Visit www.AHRIDirectory.org for further details and independent verification.

- Any system that is a combination of ALL NON-DUCTED (CTXS and FTXS) indoor units achieves the SEER/EER/COP/HSPF listed on the Non Ducted Indoor Unit line.
- Any system that is a combination of ALL DUCTED (FDXS) indoor units achieves the SEER/EER/COP/HSPF listed on the Ducted Indoor Unit line.
- Any system that is a combination of MIXED DUCTED and NON-DUCTED indoor units achieves the SEER/EER/COP/HSPF listed on the Mixed Ducted & Non Ducted Indoor Unit line.

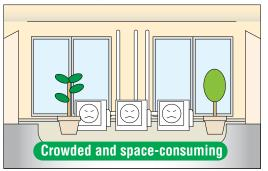


# **Reduced Installation Space**

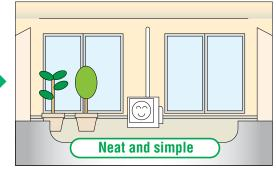
Daikin's range of multi-split systems is ideal for installations where space for outdoor units is limited.

Reduced installation space keeps your home exterior beautiful, by connecting up to four indoor units to one outdoor unit.

### For 3 split-type units

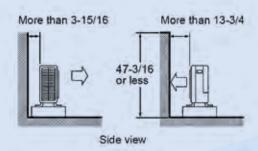


Three outdoor units

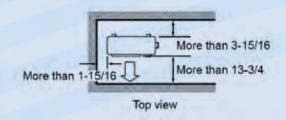


One outdoor unit

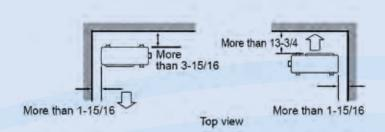
#### Wall facing one side



### Walls facing three sides



#### Wall facing two sides







The ultimate duct-free solution for restaurants, shops, small offices, data rooms and more light commercial projects. Also great for large residential bonus rooms.

Ranging from 18,000 Btu/h to 42,000 Btu/h, the innovative SkyAir system is designed to quietly blend into the ambience of shops, restaurants, small offices or home environments.

With a choice of a wall mounted, 4-way cassette or ceiling suspended indoor units and a long piping length of up to 230 ft., the system allows a greater flexibility of installation.



#### Wall mounted unit - FAQ or FTXS

Daikin's wall-mounted units are ideal for cooling or heating smaller zones such as hotel rooms, stores, computer rooms and restaurants. The compact, stylish design lets the unit blend discreetly into any interior design, and airflow can be sent in any of five different directions and programmed via remote control.



#### Ceiling mounted unit - FCQ

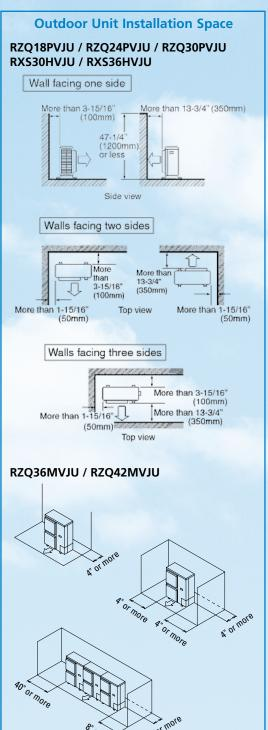
From corner stores to offices, classrooms to hospital wards, Daikin's elegant ceiling-mounted cassette units provide low-noise, customizable comfort. Airflow can be sent in any of four directions, and the ability to shut down one or two sides allows for easy corner installation.



#### Ceiling suspended unit - FHQ

With its slim, elegant design, the FHQ ceiling suspended unit is a great fit for any light commercial space. Wide air openings provide a comfortable airflow and a silent stream fan ensures quiet operation, making it ideal for retail stores, restaurants, classrooms and conference rooms.





### FAQ18PVJU FAQ24PVJU



BRC1D71 7–Day Programmable Wired Remote Controller (standard with FAQ)





ARC452A6 Wireless Remote Controller (standard with FTXS)

#### **FAQ/FTXS Wall Mounted Indoor Units**

The wall mounted units provide a heating and cooling solution that blends in discreetly with any commercial space or home design and run quietly, too. The system can be installed in a single day of work; the installation is facilitated by an integrated mounting plate and only a 3" opening through the wall is necessary to run the copper piping and wiring. Automated louvers distribute an equal flow of air throughout the space efficiently to deliver absolute comfort to workers and customers.

- Power airflow dual flaps and auto swing louvers
- Standard wireless controller (FTXS, optional with FAQ)
- Optional condensate pump

#### **FTXS Features**

- Quick warming function
- Wide angle louvers
- Titanium Apitite Photocatalytic Air-Purifying Filter
- 3-D airflow and comfort airflow modes
- Powerful mode can be selected for rapid cooling and/or heating
- Intelligent Eye occupancy sensor



REQUIRED SPACE

2 (51mm) MIN

47-1/4 (1200mm)

RIGHT

REAR



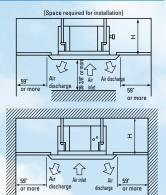


BRC1D71 7-Day Programmable Wired Remote Controller (standard)

#### FCQ 4-Way Ceiling Mounted Cassette Units

An attractive solution for customized comfort, the FCQ fits virtually flush into false ceilings, leaving maximum floor and wall space for furniture, decoration and fittings. Quiet and energy efficient, it features adjustable airflow distribution for ceiling heights up to 13.8 ft. without loss of capacity.

- Draft prevention and ceiling stain prevention technology
- Choice of eight airflow distribution patterns for individual comfort
- Integration of outside air possible using knock out provided
- Flexible installation
- Optional flap shutoff allows easy installation in corners
- Standard built-in condensation pump (lift up to 21 in.)
- Optional wireless controller





FHQ

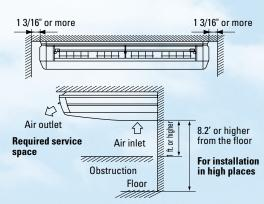


BRC1D71 7-Day Programmable Wired Remote Controller (standard)

#### **FHQ Ceiling Suspended Units**

Ideal for rooms without false ceilings, the unit installs directly against the ceiling. Designed for maximum efficiency all around, the FHQ delivers consistent heating and cooling comfort in rooms up to 12.5 ft. ceiling heights without loss of capacity.

- Auto-swing capability with 100° airflow pattern
- Quietly distributes airflow in all directions
- Lateral servicing space allows installation in corners, narrow spaces, walls and ceilings
- Concealed piping enhances decor
- Optional wireless controller
- Optional condensate pump





RZQ18PVJU RZQ24PVJU RZQ30PVJU

RXS30HVJU RXS36HVJU



#### **RZQ/RXS Outdoor Units**

Inside SkyAir's space-saving design is a powerhouse with the capacity to meet most light commercial applications. Daikin's inverter technology combines precise temperature control and superior energy efficiency with quiet operation.

- Available from 18,000 Btu/h to 42,000 Btu/h
- Low temperature cooling operation possible (0°F)
- Up to 230 ft. piping length allows flexible placement of indoor unit
- Maximum height separation of up to 164 ft.
- Self-diagnostic capabilities provide added reliability
- Pair with either FAQ, FTXS, FCQ or FHQ indoor ceiling units (see chart on next page)
- Possible to mount on wall brackets



ndoor Units - FAQ_P\							/0.00 DD01/ / 4D1	1.0011.3
1	VJU and FTXS_HVJU Wall Mou	inted Units					(208 - 230V / 1Ph	i / 60Hz)
	Model			FAQ18PVJU	FAQ24PVJU	FTXS30HVJU	FTXS36HVJU	
	Cooling Capacity (min nom max.)		Btu/h	*-18,000 - 18,000	*-24,000 - 24,000	10,200 - 30,000 - 30,000	10,200 - 36,000 - 36,000**	
110	Heating Capacity (min nom max.)	)	Btu/h	*-20,000 - 20,000	*-26,000 - 26,000	10,200 - 34,800 - 34,800	10,200 - 38,000 - 38,000**	
FAQ18PVJU	Moisture Removal		Pt/h	*	*	*	*	
FAQ24PVJU	Airflow-Dry (H/M/L/SL)		cfm	500/*/400/*	635/*/470/*	706/611/519/473	770/635/519/473	
	Sound Pressure Level - Cooling (H/M/L		dB(A)	43/*/*	47/*/*	47/45/40	49/45/40	
	Sound Pressure Level - Heating (H/M/L	1	dB(A)	43/*/*	47/*/*	47/44/38	49/44/38	
		Liquid (O.D.)	in.	ф 3/8	ф 3/8	φ 3/8	ф 3/8	
100	Piping connections	Gas (O.D.)	in.	φ 5/8	φ 5/8	φ 5/8	φ 5/8	
FTXS30HVJU		Condensate (O.D.)	in.	φ11/16	φ11/16	φ 11/16	φ 11/16	
FTXS36HVJU	Unit Dimensions (H x W x D)		in.	11 3/8 x			3/16 x 9 13/32	
	Weight		lbs.	31	31	40	40	01//484 / 6014
ndoor Units - FCQ_P\	VJU and FCQ_MVJU Ceiling M	lounted 4-Way C	assette U				<del>.                                      </del>	0V / 1Ph / 60Hz
	Model			FCQ18PVJU	FCQ24PVJU	FCQ30PVJU	FCQ36MVJU	FCQ42MVJU
	Cooling Capacity (nom.)		Btu/h	18,000	24,000	30,000	36,000	40,500
	Heating Capacity (nom.)		Btu/h	20,000	27,000	34,000 *	39,500 *	41,500 *
	Moisture Removal		Pt/h					
A.P.	Airflow-Dry (H/L)		cfm	790/670	790/670	900/790	950/790	1,030/870
	Sound Pressure Level - Cooling (H/L)		dB(A)	42/*	42/*	42/*	44/*	46/*
	Sound Pressure Level- Heating (H/L)	11:1/0.53	dB(A)	42/*	42/*	42/*	44/*	46/*
	Pinion and the	Liquid (O.D.)	in.	φ 3/8 φ 5/9	<b>♦ 3/8</b>	φ 3/8	φ 3/8 Φ 5/9	φ 3/8 Φ 5/0
FCQ	Piping connections	Gas (O.D.)	in.	φ 5/8	<b>♦ 5/8</b>	<b>♦ 5/8</b>	♦ 5/8	Φ 5/8
		Condensate (O.D.)	in.	♦ 1 1/4	∮ 1 1/4	\$ 1 1/4	ф 11/16	♦ 11/16
	Dimensions (H x W x D)		in.	•		-3/8 x 33-3/8 x 33-3/8	05	25
	Weight (including panel)		lbs.	84	84	84	85	85
ndoor Units - FHQ_P	VJU and FHQ_MVJU Ceiling Si	uspended Units					(208 - 23	0V / 1Ph / 60H
	Model			FHQ18PVJU	FHQ24PVJU	FHQ30PVJU	FHQ36MVJU	FHQ42MVJU
	Cooling Capacity (nom.)		Btu/h	18,000	24,000	30,000	36,000	40,500
ŀ	Heating Capacity (nom.)		Btu/h	20,000	27,000	34,000	37,500	39,500
ŀ	Moisture Removal		Pt/h	*	*	*	*	*
	Airflow-Dry (H/L)		cfm	790/670	790/670	790/670	830/670	850/700
THE REAL PROPERTY.	Sound Pressure Level - Cooling (H/L)		dB(A)	45/*	45/*	45/*	46/*	47/*
	Sound Pressure Level - Heating (H/L)		dB(A)	45/*	45/*	45/*	46/*	47/*
FHQ		Liquid (O.D.)	in.	ф 3/8	ф 3/8	ф 3/8	ф 3/8	ф 3/8
IIIQ	Piping connections	Gas (O.D.)	in.	ф 5/8	φ 5/8	<b>♦ 5/8</b>	φ 5/8	φ 5/8
		Condensate (O.D.)	in.	ф 1	<b>\$</b> 1	ф 1	¢ 11/16	ф 11/16
	Dimensions (H x W x D)		in.	-	7-1	1/16 x 62-5/8 x 26-3/4	•	
	Weight		lbs.	90	90	90	90	90
utdoor Units - R70	PVJU and RZQ_MVJU Heat Pu	ımn (Refer to tak	nle helow	for connection models)			(208 - 23	0V / 1Ph / 60Hz
ataoor onits ned_	·	imp (neith to tak	JIC DCIOW	<u> </u>	B7024BWW	B7020BV///		
	Model			RZQ18PVJU				
The second second second					RZQ24PVJU	RZQ30PVJU	RZQ36MVJU	RZQ42MVJU
	Connects with			FAQ18PVJU	FAQ24PVJU	FCQ30PVJU	FCQ36MVJU	FCQ42MVJU
=	Connects with			FAQ18PVJU FCQ18PVJU	FAQ24PVJU FCQ24PVJU	· · · · · · · · · · · · · · · · · · ·		
0			Rtu/h	FAQ18PVJU FCQ18PVJU FHQ18PVJU	FAQ24PVJU FCQ24PVJU FHQ24PVJU	FCQ30PVJU FHQ30PVJU	FCQ36MVJU FHQ36MVJU	FCQ42MVJU FHQ42MVJU
0	Rated Capacity		Btu/h	FAQ18PVJU FCQ18PVJU FHQ18PVJU 18,000	FAQ24PVJU FCQ24PVJU FHQ24PVJU 24,000	FCQ30PVJU FHQ30PVJU 30,000	FCQ36MVJU FHQ36MVJU 36,000	FCQ42MVJU FHQ42MVJU 42,000
RZQ18PVJU	Rated Capacity Compressor Type			FAQ18PVJU FCQ18PVJU FHQ18PVJU 18,000	FAQ24PVJU FCQ24PVJU FHQ24PVJU 24,000 tically sealed swing type compre	FCQ30PVJU FHQ30PVJU 30,000	FCQ36MVJU FHQ36MVJU 36,000 Hermetically sealed scro	FCQ42MVJU FHQ42MVJU 42,000 Il type compressor
RZQ24PVJU	Rated Capacity  Compressor Type  Energy Efficiency		SEER	FAQ18PVJU FCQ18PVJU FHQ18PVJU 18,000 Hermo	FAQ24PVJU FCQ24PVJU FHQ24PVJU 24,000 tically sealed swing type compre	FCQ30PVJU FHQ30PVJU 30,000	FCQ36MVJU FHQ36MVJU 36,000 Hermetically sealed scro	FCQ42MVJU FHQ42MVJU 42,000 II type compressor 13
*	Rated Capacity Compressor Type Energy Efficiency Energy Efficiency		SEER HSPF	FAQ18PVJU FCQ18PVJU FHQ18PVJU 18,000	FAQ24PVJU FCQ24PVJU FHQ24PVJU 24,000 tically sealed swing type compre	FCQ30PVJU FHQ30PVJU 30,000	FCQ36MVJU FHQ36MVJU 36,000 Hermetically sealed scro	FCQ42MVJU FHQ42MVJU 42,000 Il type compressor
RZQ24PVJU	Rated Capacity Compressor Type Energy Efficiency Energy Efficiency Power Consumption - Cooling		SEER HSPF W	FAQ18PVJU FCQ18PVJU FHQ18PVJU 18,000 Hermo	FAQ24PVJU FCQ24PVJU FHQ24PVJU 24,000 tically sealed swing type compre	FCQ30PVJU FHQ30PVJU 30,000	FCQ36MVJU FHQ36MVJU 36,000 Hermetically sealed scro	FCQ42MVJU FHQ42MVJU 42,000 II type compressor
RZQ24PVJU	Rated Capacity Compressor Type Energy Efficiency Energy Efficiency Power Consumption - Cooling Power Consumption - Heating		SEER HSPF W	FAQ18PVJU FCQ18PVJU FHQ18PVJU 18,000  13 7.7  *  *	FAQ24PVJU FCQ24PVJU FHQ24PVJU 24,000 ttically sealed swing type compre 13 7.7	FCQ30PVJU FHQ30PVJU  30,000  ssor	FCQ36MVJU FHQ36MVJU  36,000 Hermetically sealed scro 13 7.7 *	FCQ42MVJU FHQ42MVJU 42,000 Il type compressor 13 7.7 *
RZQ24PVJU	Rated Capacity Compressor Type Energy Efficiency Energy Efficiency Power Consumption - Cooling Power Consumption - Heating Sound Pressure Level - Cooling/Heatin	<del>y</del>	SEER HSPF W W dB(A)	FAQ18PVJU FCQ18PVJU FHQ18PVJU 18,000  13,000  +	FAQ24PVJU FCQ24PVJU FHQ24PVJU 24,000 tically sealed swing type compre 13 7.7 *	FCQ30PVJU FHQ30PVJU  30,000  \$13  7.7  *  *  51/51	FCQ36MVJU FHQ36MVJU  36,000  Hermetically sealed scro 13 7.7 * * * 58/58	FCQ42MVJU FHQ42MVJU 42,000 II type compressor 13 7.7 * *
RZQ24PVJU	Rated Capacity Compressor Type Energy Efficiency Energy Efficiency Power Consumption - Cooling Power Consumption - Heating Sound Pressure Level - Cooling/Heatin Operating Range - Cooling (outdoor-dl	lb)	SEER HSPF W W dB(A)	FAQ18PVJU FCQ18PVJU FHQ18PVJU 18,000  13 7.7  *  48/49 23-115	FAQ24PVJU FCQ24PVJU FHQ24PVJU 24,000 tically sealed swing type compre 13 7.7 * * 49/51 23-115	FCQ30PVJU FHQ30PVJU  30,000  ssor	FCQ36MVJU FHQ36MVJU  36,000  Hermetically sealed scro 13 7.7 *  * 58/58 14-115	FCQ42MVJU FHQ42MVJU 42,000 II type compressor 13 7.7 * * 58/58 14-115
RZQ24PVJU	Rated Capacity  Compressor Type  Energy Efficiency  Energy Efficiency  Power Consumption - Cooling  Power Consumption - Heating  Sound Pressure Level - Cooling/Heatin  Operating Range - Cooling (outdoor-dl  Operating Range - Cooling (outdoor-dl	lb)	SEER HSPF W W dB(A)	FAQ18PVJU FCQ18PVJU FHQ18PVJU 18,000  13,000  +	FAQ24PVJU FCQ24PVJU FHQ24PVJU 24,000 tically sealed swing type compre 13 7.7 *	FCQ30PVJU FHQ30PVJU  30,000  \$13  7.7  *  *  51/51	FCQ36MVJU FHQ36MVJU  36,000  Hermetically sealed scro 13 7.7 * * * 58/58	FCQ42MVJU FHQ42MVJU 42,000 Il type compressor 13 7.7 * *
RZQ24PVJU	Rated Capacity Compressor Type Energy Efficiency Energy Efficiency Power Consumption - Cooling Power Consumption - Heating Sound Pressure Level - Cooling/Heatin Operating Range - Cooling (outdoor-dl (with optional wind baffle)	lb)	SEER HSPF W W dB(A) °F °F	FAQ18PVJU FCQ18PVJU FHQ18PVJU 18,000  13 7.7  *  48/49 23-115 0-115	FAQ24PVJU FCQ24PVJU FHQ24PVJU 24,000 ttically sealed swing type compre 13 7.7 * * 49/51 23-115	FCQ30PVJU FHQ30PVJU  30,000  \$501  13  7.7  *  *  51/51  23-115  0-115	FCQ36MVJU FHQ36MVJU  36,000  Hermetically sealed scro 13 7.7  *  58/58 14-115 0-115	FCQ42MVJU FHQ42MVJU 42,000 Il type compressor 13 7.7 * * 58/58 14-115
RZQ24PVJU	Rated Capacity  Compressor Type  Energy Efficiency  Energy Efficiency  Power Consumption - Cooling  Power Consumption - Heating  Sound Pressure Level - Cooling/Heatin  Operating Range - Cooling (outdoor-dl  Operating Range - Cooling (outdoor-dl	lb) lb)	SEER HSPF W W dB(A)	FAQ18PVJU FCQ18PVJU FHQ18PVJU 18,000  13 7.7  *  48/49 23-115	FAQ24PVJU FCQ24PVJU FHQ24PVJU 24,000 tically sealed swing type compre 13 7.7 * * 49/51 23-115	FCQ30PVJU FHQ30PVJU  30,000  ssor	FCQ36MVJU FHQ36MVJU  36,000  Hermetically sealed scro 13 7.7 *  * 58/58 14-115	FCQ42MVJU FHQ42MVJU 42,000 Il type compressor 13 7.7 * * 58/58 14-115
RZQ24PVJU	Rated Capacity Compressor Type Energy Efficiency Energy Efficiency Power Consumption - Cooling Power Consumption - Heating Sound Pressure Level - Cooling/Heatin Operating Range - Cooling (outdoor-dl (with optional wind baffle) Operating Range - Heating (outdoor-dl Operation Current - Cooling and Heating)	lb) lb)	SEER HSPF W W dB(A) °F °F	FAQ18PVJU FCQ18PVJU FHQ18PVJU 18,000  Hermo  13 7.7  *  48/49 23-115 0-115 0-77 7.37	FAQ24PVJU FCQ24PVJU FHQ24PVJU 24,000 tically sealed swing type compre 13 7.7 * * 49/51 23-115 0-115	FCQ30PVJU FHQ30PVJU  30,000  \$550T  13  7.7  *  *  51/51  23-115  0-115  0-77	FCQ36MVJU FHQ36MVJU  36,000  Hermetically sealed scro 13 7.7  *  *  58/58 14-115 0-115 0-77 22.5	FCQ42MVJU FHQ42MVJU 42,000 Il type compressor 13 7.7 * * 58/58 14-115 0-115
RZQ24PVJU	Rated Capacity Compressor Type Energy Efficiency Energy Efficiency Power Consumption - Cooling Power Consumption - Heating Sound Pressure Level - Cooling/Heatin Operating Range - Cooling (outdoor-dl (with optional wind baffle) Operating Range - Heating (outdoor-dl	lb) lb)	SEER HSPF W W dB(A) °F °F A	FAQ18PVJU FCQ18PVJU FHQ18PVJU 18,000  13 7.7  *  48/49 23-115 0-115 0-77	FAQ24PVJU FCQ24PVJU FHQ24PVJU 24,000 etically sealed swing type compres 13 7.7 * * 49/51 23-115 0-115 0-77 10.57	FCQ30PVJU FHQ30PVJU  30,000  35507  13  7.7  *  *  51/51  23-115  0-115  0-77  16.27	FCQ36MVJU FHQ36MVJU  36,000  Hermetically sealed scro 13 7.7  *  *  58/58 14-115 0-115 0-77	FCQ42MVJU FHQ42MVJU 42,000 Il type compressor 13 7.7 * * 58/58 14-115 0-115 0 - 77 23.3
RZQ24PVJU	Rated Capacity Compressor Type Energy Efficiency Energy Efficiency Power Consumption - Cooling Power Consumption - Heating Sound Pressure Level - Cooling/Heatin Operating Range - Cooling (outdoor-d) Operating Range - Heating Operating Range - Heating (outdoor-d)	lb) lb)	SEER HSPF W W dB(A) °F °F A ft.	FAQ18PVJU FCQ18PVJU FHQ18PVJU 18,000  Hermo  13 7.7  *  4 48/49 23-115 0-115 0-77 7.37 150	FAQ24PVJU FCQ24PVJU FHQ24PVJU 24,000 etically sealed swing type compre 13 7.7 * * 49/51 23-115 0-115 0-77 10.57	FCQ30PVJU FHQ30PVJU  30,000  55507	FCQ36MVJU FHQ36MVJU  36,000  Hermetically sealed scro 13 7.7  *  * 58/58 14-115 0-115 0-77 22.5 230 164	FCQ42MVJU FHQ42MVJU 42,000 Il type compressor 13 7.7 * * 58/58 14-115 0-115 0-77 23.3 230 164
RZQ24PVJU RZQ30PVJU	Rated Capacity Compressor Type Energy Efficiency Energy Efficiency Power Consumption - Cooling Power Consumption - Heating Sound Pressure Level - Cooling/Heatin Operating Range - Cooling (outdoor-dl Operating Range - Heating (outdoor-dl (with optional wind baffle) Operating Range - Heating (outdoor-dl Operating Range - Heating (outdoor-dl Operating Courtent - Cooling and Heating Max. Piping Length Max. Height Difference	lb) lb)	SEER HSPF W W dB(A) °F °F A ft. ft.	FAQ18PVJU FCQ18PVJU FRQ18PVJU 18,000  Hermo  13 7.7  *  48/49 23-115 0-115 0-77 7.37 150 98	FAQ24PVJU FCQ24PVJU FHQ24PVJU 24,000 etically sealed swing type compression of the se	FCQ30PVJU FHQ30PVJU  30,000  55507  13  7.7  *  *  51/51  23-115  0-115  0-77  16.27  150  98	FCQ36MVJU FHQ36MVJU  36,000  Hermetically sealed scro 13 7.7  *  * 58/58 14-115 0-115 0-77 22.5 230 164	FCQ42MVJU FHQ42MVJU 42,000 Il type compressor 13 7.7 * * 58/58 14-115 0-115 0-77 23.3 230 164
RZQ24PVJU RZQ30PVJU RZQ36MVJU RZQ42MVJU	Rated Capacity Compressor Type Energy Efficiency Energy Efficiency Power Consumption - Cooling Power Consumption - Heating Sound Pressure Level - Cooling/Heatin Operating Range - Cooling (outdoor-dl (with optional wind baffle) Operating Range - Heating (outdoor-dl (with optional wind baffle) Operating Range - Heating (outdoor-dl Operation Current - Cooling and Heatil Max. Piping Length Max. Height Difference Dimensions (H x W x D) Weight	b) lb) lb) ing	SEER HSPF W dB(A) °F °F A ft. ft. in. lbs.	FAQ18PVJU FCQ18PVJU FLQ18PVJU 18,000  Hermo  13 7.7  *  48/49 23-115 0-115 0-77 7.37 150 98	FAQ24PVJU FCQ24PVJU FHQ24PVJU 24,000 tically sealed swing type compre 13 7.7 * * 49/51 23-115 0-115 0-77 10.57 150 98 - 30-5/16 x 35-7/16 x 12-5/8	FCQ30PVJU FHQ30PVJU  30,000  \$500  13  7.7  *  \$  51/51  23-115  0-115  0-77  16.27  150  98	FCQ36MVJU FHQ36MVJU  36,000 Hermetically sealed scro 13 7.7  *  58/58 14-115 0-115 0-77 22.5 230 164  52-15/16 x 35-7/ 310	FCQ42MVJU FHQ42MVJU  42,000 II type compressor  13 7.7  *  58/58 14-115 0-115 0-77 23.3 230 164 16 x 12-5/8
RZQ34PVJU RZQ30PVJU RZQ36MVJU RZQ42MVJU	Rated Capacity Compressor Type Energy Efficiency Energy Efficiency Power Consumption - Cooling Power Consumption - Heating Sound Pressure Level - Cooling/Heatin Operating Range - Cooling (outdoor-dl (with optional wind baffle) Operating Range - Heating (outdoor-dl (with optional wind baffle) Operating Range - Heating (outdoor-dl Operating Range - Heating (outdoor-dl Max. Piping Length Max. Height Difference Dimensions (H x W x D) Weight HVJU Heat Pump For use with	b) lb) lb) ing	SEER HSPF W dB(A) °F °F A ft. ft. in. lbs.	FAQ18PVJU FCQ18PVJU FLQ18PVJU 18,000  Hermo  13 7.7  *  48/49 23-115 0-115 0-77 7.37 150 98	FAQ24PVJU FCQ24PVJU FHQ24PVJU 24,000 tically sealed swing type compre 13 7.7 * * 49/51 23-115 0-115 0-77 10.57 150 98 - 30-5/16 x 35-7/16 x 12-5/8	FCQ30PVJU FHQ30PVJU  30,000  \$550T  13  7.7  *  \$  51/51  23-115  0-115  0-77  16.27  150  98	FCQ36MVJU FHQ36MVJU  36,000 Hermetically sealed scro 13 7.7  *  * 58/58 14-115 0-115 0-77 22.5 230 164  52-15/16 x 35-7/ 310 (208 - 23	FCQ42MVJU FHQ42MVJU  42,000 II type compressor  13 7.7  *  58/58 14-115 0-115 0-77 23.3 230 164 16 x 12-5/8 310
RZQ34PVJU RZQ30PVJU RZQ36MVJU RZQ42MVJU	Rated Capacity Compressor Type Energy Efficiency Energy Efficiency Power Consumption - Cooling Power Consumption - Heating Sound Pressure Level - Cooling/Heatin Operating Range - Cooling (outdoor-dl (with optional wind baffle) Operating Range - Heating (outdoor-dl (with optional wind baffle) Operating Range - Heating (outdoor-dl Operation Current - Cooling and Heati Max. Piping Length Max. Height Difference Dimensions (H x W x D) Weight HVJU Heat Pump For use with	b) lb) lb) ing	SEER HSPF W dB(A) °F °F A ft. ft. in. lbs.	FAQ18PVJU FCQ18PVJU FLQ18PVJU 18,000  Hermo  13 7.7  *  48/49 23-115 0-115 0-77 7.37 150 98	FAQ24PVJU FCQ24PVJU FHQ24PVJU 24,000 tically sealed swing type compre 13 7.7 * * 49/51 23-115 0-115 0-77 10.57 150 98 - 30-5/16 x 35-7/16 x 12-5/8	FCQ30PVJU FHQ30PVJU 30,000  30,000  13 7.7  *  51/51 23-115 0-115 0-77 16.27 150 98  RXS30HVJU	FCQ36MVJU FHQ36MVJU  36,000  Hermetically sealed scro 13 7.7  *  *  58/58 14-115 0-115 0-77 22.5 230 164  52-15/16 x 35-7/ 310 (208 - 23  RXS36HVJU	FCQ42MVJU FHQ42MVJU  42,000 II type compressor  13 7.7  *  58/58 14-115 0-115 0-77 23.3 230 164 16 x 12-5/8 310
RZQ24PVJU RZQ30PVJU RZQ36MVJU RZQ42MVJU	Rated Capacity Compressor Type Energy Efficiency Energy Efficiency Power Consumption - Cooling Power Consumption - Heating Sound Pressure Level - Cooling/Heatin Operating Range - Cooling (outdoor-dl (with optional wind baffle) Operating Range - Heating (outdoor-dl Operating Range - Heating (outdoor-dl Operation Current - Cooling and Heati Max. Piping Length Max. Height Difference Dimensions (H x W x D) Weight HVJU Heat Pump For use with Model Connects with	b) lb) lb) ing	SEER HSPF W dB(A) °F °F A ft. ft. in. lbs.	FAQ18PVJU FCQ18PVJU FLQ18PVJU 18,000  Hermo  13 7.7  *  48/49 23-115 0-115 0-77 7.37 150 98	FAQ24PVJU FCQ24PVJU FHQ24PVJU 24,000 tically sealed swing type compre 13 7.7 * * 49/51 23-115 0-115 0-77 10.57 150 98 - 30-5/16 x 35-7/16 x 12-5/8	FCQ30PVJU FHQ30PVJU 30,000  30,000  13 7.7  *  *  51/51 23-115 0-115 0-77 16.27 150 98  150  RXS30HVJU FTXS30HVJU	FCQ36MVJU FHQ36MVJU 36,000  Hermetically sealed scro 13 7.7  *  *  58/58 14-115 0-115 0-77 22.5 230 164 52-15/16 x 35-7/ 310 (208 - 23 RXS36HVJU FTXS36HVJU	FCQ42MVJU FHQ42MVJU  42,000 II type compressor  13 7.7  *  58/58 14-115 0-115 0-77 23.3 230 164 16 x 12-5/8
RZQ36PVJU RZQ36PVJU RZQ36MVJU RZQ42MVJU	Rated Capacity Compressor Type Energy Efficiency Energy Efficiency Power Consumption - Cooling Power Consumption - Heating Sound Pressure Level - Cooling/Heatin Operating Range - Cooling (outdoor-dl (with optional wind baffle) Operating Range - Heating (outdoor-dl Operating Range - Heating (outdoor-dl Operation Current - Cooling and Heatin Max. Piping Length Max. Height Difference Dimensions (H x W x D) Weight HVJU Heat Pump For use with Model Connects with Rated Capacity	b) lb) lb) gig	SEER HSPF W dB(A) °F °F A ft. ft. in. lbs.	FAQ18PVJU FCQ18PVJU FLQ18PVJU 18,000  Hermo  13 7.7  *  48/49 23-115 0-115 0-77 7.37 150 98	FAQ24PVJU FCQ24PVJU FHQ24PVJU 24,000 tically sealed swing type compre 13 7.7 * * 49/51 23-115 0-115 0-77 10.57 150 98 - 30-5/16 x 35-7/16 x 12-5/8	FCQ30PVJU FHQ30PVJU  30,000  30,000  13  7.7  *  *  51/51  23-115  0-115  0-77  16.27  150  98  150  RXS30HVJU FTXS30HVJU 30,000	FCQ36MVJU FHQ36MVJU 36,000  Hermetically sealed scro 13 7.7  *  *  58/58 14-115 0-115 0-17 22.5 230 164 52-15/16 x 35-7/ 310 (208 - 23 RXS36HVJU FTXS36HVJU 36,000	FCQ42MVJU FHQ42MVJU  42,000 II type compressor  13 7.7  *  58/58 14-115 0-115 0-77 23.3 230 164 16 x 12-5/8
RZQ24PVJU RZQ30PVJU RZQ36MVJU RZQ42MVJU	Rated Capacity Compressor Type Energy Efficiency Energy Efficiency Power Consumption - Cooling Power Consumption - Heating Sound Pressure Level - Cooling/Heatin Operating Range - Cooling (outdoor-dl Operating Range - Heating (outdoor-dl (with optional wind baffle) Operating Range - Heating (outdoor-dl Operating Range - Team In Cooling and Heating Max. Height Difference Dimensions (H x W x D) Weight HVJU Heat Pump For use with Model Connects with Rated Capacity Compressor Type	b) lb) lb) gig	SEER HSPF W dB(A) °F °F A ft. in. lbs. odels	FAQ18PVJU FCQ18PVJU FLQ18PVJU 18,000  Hermo  13 7.7  *  48/49 23-115 0-115 0-77 7.37 150 98	FAQ24PVJU FCQ24PVJU FHQ24PVJU 24,000 tically sealed swing type compre 13 7.7 * * 49/51 23-115 0-115 0-77 10.57 150 98 - 30-5/16 x 35-7/16 x 12-5/8	FCQ30PVJU FHQ30PVJU 30,000  30,000  5507  13  7.7  *  51/51  23-115  0-115  0-77  16.27  150  98  150  RXS30HVJU FTXS30HVJU 30,000 Hermetically sealed	FCQ36MVJU FHQ36MVJU 36,000  Hermetically sealed scro 13 7.7  *  *  58/58 14-115 0-115 0-17 22.5 230 164 52-15/16 x 35-7/ 310 (208 - 23  RXS36HVJU FTXS36HVJU 36,000 d swing compressor	FCQ42MVJU FHQ42MVJU  42,000 II type compressor  13 7.7  *  58/58 14-115 0-115 0-77 23.3 230 164 16 x 12-5/8
RZQ36MVJU RZQ36MVJU RZQ42MVJU	Rated Capacity Compressor Type Energy Efficiency Energy Efficiency Power Consumption - Cooling Power Consumption - Heating Sound Pressure Level - Cooling/Heatin Operating Range - Cooling (outdoor-d) Operating Range - Cooling (outdoor-d) (with optional wind baffle) Operating Range - Heating (outdoor-d) Operating Range - Heating (outdoor-d) Operating Range - Heating (outdoor-d) Max. Piping Length Max. Height Difference Dimensions (H x W x D) Weight HVJU Heat Pump For use with Model Connects with Rated Capacity Compressor Type Energy Efficiency	b) lb) lb) gig	SEER HSPF W dB(A) °F °F A ft. ft. in. lbs. dels	FAQ18PVJU FCQ18PVJU FLQ18PVJU 18,000  Hermo  13 7.7  *  48/49 23-115 0-115 0-77 7.37 150 98	FAQ24PVJU FCQ24PVJU FHQ24PVJU 24,000 tically sealed swing type compre 13 7.7 * * 49/51 23-115 0-115 0-77 10.57 150 98 - 30-5/16 x 35-7/16 x 12-5/8	FCQ30PVJU FHQ30PVJU 30,000  ssor  13 7.7  *  51/51 23-115 0-115 0-17 16.27 150 98  RXS30HVJU FTXS30HVJU 30,000 Hermetically sealed	FCQ36MVJU FHQ36MVJU 36,000  Hermetically sealed scro 13 7.7  *  * 58/58 14-115 0-115 0-17 22.5 230 164  52-15/16 x 35-7/ 310 (208 - 23 RXS36HVJU FTXS36HVJU 36,000 d swing compressor 16.2	FCQ42MVJU FHQ42MVJU  42,000 II type compressor  13 7.7  *  58/58 14-115 0-115 0-77 23.3 230 164 16 x 12-5/8
RZQ36MVJU RZQ36MVJU RZQ36MVJU RZQ42MVJU	Rated Capacity Compressor Type Energy Efficiency Energy Efficiency Power Consumption - Cooling Power Consumption - Heating Sound Pressure Level - Cooling (outdoor-d) Operating Range - Cooling (outdoor-d) (with optional wind baffle) Operating Range - Heating (outdoor-d) Operating Range - Heating (outdoor-d) Operating Range - Heating (outdoor-d) Max. Piping Length Max. Height Difference Dimensions (H x W x D) Weight HVJU Heat Pump For use with Model Connects with Rated Capacity Compressor Type Energy Efficiency Energy Efficiency	ib) lb) lb) lb) ing	SEER HSPF W dB(A) °F °F A ft. ft. in. lbs. dels  Btu/h  SEER HSPF	FAQ18PVJU FCQ18PVJU FLQ18PVJU 18,000  Hermo  13 7.7  *  48/49 23-115 0-115 0-77 7.37 150 98	FAQ24PVJU FCQ24PVJU FHQ24PVJU 24,000 tically sealed swing type compre 13 7.7 * * 49/51 23-115 0-115 0-77 10.57 150 98 - 30-5/16 x 35-7/16 x 12-5/8	FCQ30PVJU FHQ30PVJU 30,000  \$500  13 7.7  *  \$ 51/51 23-115 0-115 0-77 16.27 150 98  \$ \$ \$ \$ \$ \$ \$ \$ \$ \$ \$ \$ \$ \$ \$ \$ \$ \$	FCQ36MVJU FHQ36MVJU 36,000  Hermetically sealed scro 13 7.7  *  *  58/58 14-115 0-115 0-77 22.5 230 164 52-15/16 x 35-7/ 310 (208 - 23  RXS36HVJU FTXS36HVJU 36,000 d swing compressor 16.2 8.3	FCQ42MVJU FHQ42MVJU  42,000 II type compressor  13 7.7  *  58/58 14-115 0-115 0-77 23.3 230 164 16 x 12-5/8 310
RZQ36PVJU RZQ36PVJU RZQ36MVJU RZQ42MVJU	Rated Capacity Compressor Type Energy Efficiency Energy Efficiency Power Consumption - Cooling Power Consumption - Heating Sound Pressure Level - Cooling/Heatin Operating Range - Cooling (outdoor-dl (with optional wind baffle) Operating Range - Heating (outdoor-dl (with optional wind baffle) Operating Range - Heating (outdoor-dl Operation Current - Cooling and Heati Max. Piping Length Max. Height Difference Dimensions (H x W x D) Weight HVJU Heat Pump For use with Model Connects with Rated Capacity Compressor Type Energy Efficiency Energy Efficiency Power Consumption - Cooling (combin	b) b) b) lb) ing  FTXS_HVJU Mo	SEER HSPF W dB(A) °F °F A ft. ft. in. lbs. rdels  Btu/h  SEER HSPF W	FAQ18PVJU FCQ18PVJU FLQ18PVJU 18,000  Hermo  13 7.7  *  48/49 23-115 0-115 0-77 7.37 150 98	FAQ24PVJU FCQ24PVJU FHQ24PVJU 24,000 tically sealed swing type compre 13 7.7 * * 49/51 23-115 0-115 0-77 10.57 150 98 - 30-5/16 x 35-7/16 x 12-5/8	FCQ30PVJU FHQ30PVJU 30,000  30,000  13 7.7  *  *  51/51 23-115 0-115 0-17 16.27 150 98  150  RXS30HVJU FTXS30HVJU 30,000 Hermetically sealed 17 8.3 2,800**	FCQ36MVJU FHQ36MVJU 36,000  Hermetically sealed scro 13 7.7  *  *  58/58 14-115 0-115 0-77 22.5 230 164 52-15/16 x 35-7/ 310 (208 - 23 RXS36HVJU 36,000 d swing compressor 16.2 8.3 4,300**	FCQ42MVJU FHQ42MVJU  42,000 II type compressor  13 7.7  *  58/58 14-115 0-115 0-77 23.3 230 164 16 x 12-5/8
RZQ36MVJU RZQ36MVJU RZQ42MVJU	Rated Capacity Compressor Type Energy Efficiency Energy Efficiency Power Consumption - Cooling Power Consumption - Heating Sound Pressure Level - Cooling/Heatin Operating Range - Cooling (outdoor-dl (with optional wind baffle) Operating Range - Heating (outdoor-dl Operating Range - Heating (ombin Power Consumption - Cooling (combin Power Consumption - Heating (combin	ib)  ib)  ib)  ing  FTXS_HVJU Mo  ned with FTXS_HVJU)  ned with FTXS_HVJU)	SEER HSPF W W dB(A) °F °F A ft. ft. in. lbs. dels  Btu/h  SEER HSPF W W	FAQ18PVJU FCQ18PVJU FLQ18PVJU 18,000  Hermo  13 7.7  *  48/49 23-115 0-115 0-77 7.37 150 98	FAQ24PVJU FCQ24PVJU FHQ24PVJU 24,000 tically sealed swing type compre 13 7.7 * * 49/51 23-115 0-115 0-77 10.57 150 98 - 30-5/16 x 35-7/16 x 12-5/8	FCQ30PVJU FHQ30PVJU 30,000  30,000  13 7.7  *  *  51/51 23-115 0-115 0-17 16.27 150 98  150  RXS30HVJU FTXS30HVJU 30,000 Hermetically sealed 17 8.3 2,800** 3,900**	FCQ36MVJU FHQ36MVJU 36,000  Hermetically sealed scro 13 7.7  *  *  58/58 14-115 0-115 0-17 22.5 230 164 52-15/16 x 35-7/ 310 (208 - 23 RXS36HVJU FTXS36HVJU 36,000 d swing compressor 16.2 8.3 4,300** 4,200**	FCQ42MVJU FHQ42MVJU  42,000 II type compressor  13 7.7  *  58/58 14-115 0-115 0-77 23.3 230 164 16 x 12-5/8 310
RZQ24PVJU RZQ30PVJU RZQ36MVJU RZQ42MVJU	Rated Capacity Compressor Type Energy Efficiency Power Consumption - Cooling Power Consumption - Heating Sound Pressure Level - Cooling/Heatin Operating Range - Cooling (outdoor-dl Operating Range - Cooling (outdoor-dl Operating Range - Heating town Max. Height Difference Dimensions (H x W x D) Weight HVJU Heat Pump For use with Model Connects with Rated Capacity Compressor Type Energy Efficiency Energy Efficiency Power Consumption - Cooling (combin Power Consumption - Heating (combin Power Consumption - Heating (combin Power Consumption - Heating (combin	ib)  ib)  ib)  ing  FTXS_HVJU Mo  med with FTXS_HVJU)  med with FTXS_HVJU)	SEER HSPF W W dB(A) °F °F A ft. ft. in. lbs. odels  Btu/h SEER HSPF W W dB(A)	FAQ18PVJU FCQ18PVJU FLQ18PVJU 18,000  Hermo  13 7.7  *  48/49 23-115 0-115 0-77 7.37 150 98	FAQ24PVJU FCQ24PVJU FHQ24PVJU 24,000 tically sealed swing type compre 13 7.7 * * 49/51 23-115 0-115 0-77 10.57 150 98 - 30-5/16 x 35-7/16 x 12-5/8	FCQ30PVJU FHQ30PVJU 30,000  ssor  13 7.7  *  *  51/51 23-115 0-115 0-17 16.27 150 98  150  RXS30HVJU FTXS30HVJU 30,000 Hermetically sealed 17 8.3 2,800** 3,900** 54/55	FCQ36MVJU FHQ36MVJU 36,000  Hermetically sealed scro 13 7.7  *  *  58/58 14-115 0-115 0-17 22.5 230 164  ■ 52-15/16 x 35-7/ 310  (208 - 23  RXS36HVJU FTXS36HVJU 36,000 d swing compressor 16.2 8.3 4,300** 4,200** 54/55	FCQ42MVJU FHQ42MVJU  42,000 II type compressor  13 7.7  *  58/58 14-115 0-115 0-77 23.3 230 164 16 x 12-5/8
RZQ36PVJU RZQ36PVJU RZQ36MVJU RZQ42MVJU	Rated Capacity Compressor Type Energy Efficiency Fower Consumption - Cooling Power Consumption - Heating Sound Pressure Level - Cooling/Heatin Operating Range - Cooling (outdoor-d) (with optional wind baffle) Operating Range - Heating (outdoor-d) Max. Piping Length Max. Height Difference Dimensions (H x W x D) Weight HVJU Heat Pump For use with Model Connects with Rated Capacity Compressor Type Energy Efficiency Energy Efficiency Energy Efficiency Fower Consumption - Cooling (combin Power Consumption - Heating (combin Power Consumption - Cooling/Heatin Operating Range - Cooling (outdoor-d)	bb) bb) bb) bb) bl) at FTXS_HVJU Mo	SEER HSPF W W dB(A) °F °F A ft. ft. in. lbs. dels  Btu/h  SEER HSPF W W dB(A) °F	FAQ18PVJU FCQ18PVJU FLQ18PVJU 18,000  Hermo  13 7.7  *  48/49 23-115 0-115 0-77 7.37 150 98	FAQ24PVJU FCQ24PVJU FHQ24PVJU 24,000 tically sealed swing type compre 13 7.7 * * 49/51 23-115 0-115 0-77 10.57 150 98 - 30-5/16 x 35-7/16 x 12-5/8	FCQ30PVJU FHQ30PVJU 30,000  30,000  13 7.7  *  *  51/51 23-115 0-115 0-17 16.27 150 98  150  RXS30HVJU FTXS30HVJU 30,000 Hermetically sealed 17 8.3 2,800** 3,900** 54/55 14-115	FCQ36MVJU FHQ36MVJU 36,000  Hermetically sealed scro 13 7.7  *  *  58/58 14-115 0-115 0-17 22.5 230 164 52-15/16 x 35-7/ 310 (208 - 23 RXS36HVJU FTX336HVJU 36,000 d swing compressor 16.2 8.3 4,300** 4,200** 54/55 14 - 115	FCQ42MVJU FHQ42MVJU  42,000 II type compressor  13 7.7  *  58/58 14-115 0-115 0-77 23.3 230 164 16 x 12-5/8 310
RZQ24PVJU RZQ30PVJU RZQ36MVJU RZQ42MVJU	Rated Capacity Compressor Type Energy Efficiency Power Consumption - Cooling Power Consumption - Heating Sound Pressure Level - Cooling/Heatin Operating Range - Cooling (outdoor-dl Operating Range - Cooling (outdoor-dl Operating Range - Heating town Max. Height Difference Dimensions (H x W x D) Weight HVJU Heat Pump For use with Model Connects with Rated Capacity Compressor Type Energy Efficiency Energy Efficiency Power Consumption - Cooling (combin Power Consumption - Heating (combin Power Consumption - Heating (combin Power Consumption - Heating (combin	bb) bb) bb) bb) bl) at FTXS_HVJU Mo	SEER HSPF W W dB(A) °F °F A ft. ft. in. lbs. odels  Btu/h SEER HSPF W W dB(A)	FAQ18PVJU FCQ18PVJU FLQ18PVJU 18,000  Hermo  13 7.7  *  48/49 23-115 0-115 0-77 7.37 150 98	FAQ24PVJU FCQ24PVJU FHQ24PVJU 24,000 tically sealed swing type compre 13 7.7 * * 49/51 23-115 0-115 0-77 10.57 150 98 - 30-5/16 x 35-7/16 x 12-5/8	FCQ30PVJU FHQ30PVJU 30,000  ssor  13 7.7  *  *  51/51 23-115 0-115 0-17 16.27 150 98  150  RXS30HVJU FTXS30HVJU 30,000 Hermetically sealed 17 8.3 2,800** 3,900** 54/55	FCQ36MVJU FHQ36MVJU 36,000  Hermetically sealed scro 13 7.7  *  *  58/58 14-115 0-115 0-17 22.5 230 164  ■ 52-15/16 x 35-7/ 310  (208 - 23  RXS36HVJU FTXS36HVJU 36,000 d swing compressor 16.2 8.3 4,300** 4,200** 54/55	FCQ42MVJU FHQ42MVJU  42,000 II type compressor  13 7.7  *  58/58 14-115 0-115 0-77 23.3 230 164 16 x 12-5/8
RZQ24PVJU RZQ30PVJU RZQ36MVJU RZQ42MVJU	Rated Capacity Compressor Type Energy Efficiency Energy Efficiency Power Consumption - Cooling Power Consumption - Heating Sound Pressure Level - Cooling/Heatin Operating Range - Cooling (outdoor-dl (with optional wind baffle) Operating Range - Heating (outdoor-dl (with optional wind baffle) Operating Range - Heating (outdoor-dl Operating Range - Heating (outdoor-dl Operation Current - Cooling and Heati Max. Height Difference Dimensions (H x W x D) Weight HVJU Heat Pump For use with Model Connects with Rated Capacity Compressor Type Energy Efficiency Energy Efficiency Power Consumption - Cooling (combin Power Consumption - Heating (combin Sound Pressure Level - Cooling/Heatin Operating Range - Cooling (outdoor-dl Operating Range - Cooling (outdoor-dl Operating Range - Cooling (outdoor-dl	ned with FTXS_HVJU Model with FTXS_HVJU)  ned with FTXS_HVJU)  ned with FTXS_HVJU)	SEER HSPF W W dB(A) °F °F A ft. ft. in. lbs. dels  Btu/h  SEER HSPF W W dB(A) °F	FAQ18PVJU FCQ18PVJU FLQ18PVJU 18,000  Hermo  13 7.7  *  48/49 23-115 0-115 0-77 7.37 150 98	FAQ24PVJU FCQ24PVJU FHQ24PVJU 24,000 tically sealed swing type compre 13 7.7 * * 49/51 23-115 0-115 0-77 10.57 150 98 - 30-5/16 x 35-7/16 x 12-5/8	FCQ30PVJU FHQ30PVJU 30,000  30,000  13 7.7  *  *  51/51 23-115 0-115 0-17 16.27 150 98  150  RXS30HVJU FTXS30HVJU 30,000 Hermetically sealed 17 8.3 2,800** 3,900** 54/55 14-115	FCQ36MVJU FHQ36MVJU 36,000  Hermetically sealed scro 13 7.7  *  *  58/58 14-115 0-115 0-17 22.5 230 164 52-15/16 x 35-7/ 310 (208 - 23 RXS36HVJU FTX336HVJU 36,000 d swing compressor 16.2 8.3 4,300** 4,200** 54/55 14 - 115	FCQ42MVJU FHQ42MVJU 42,000 Il type compressor 13 7.7 * * 58/58 14-115 0-115 0-77 23.3 230 164 16 x 12-5/8 310 0V / 1Ph / 60H:
RZQ24PVJU RZQ30PVJU RZQ36MVJU RZQ42MVJU	Rated Capacity Compressor Type Energy Efficiency Energy Efficiency Power Consumption - Cooling Power Consumption - Heating Sound Pressure Level - Cooling/Heatin Operating Range - Cooling (outdoor-d) (with optional wind baffle) Operating Range - Heating (outdoor-d Operation Current - Cooling and Heati Max. Piping Length Max. Height Difference Dimensions (H x W x D) Weight HVJU Heat Pump For use with Model Connects with Rated Capacity Compressor Type Energy Efficiency Energy Efficiency Power Consumption - Heating (combin Sound Pressure Level - Cooling (combin Operating Range - Cooling (outdoor-d Operating Range - Cooling (outdoor-d Operating Range - Heating (outdoor-d	ib)  ib)  ib)  ib)  ib)  ing  i FTXS_HVJU Mo  the with FTXS_HVJU)  ind  id)  ib)  ib)	SEER   HSPF   W   W   dB(A)   °F   A   ft. in.   lbs.   dels   Btu/h   SEER   HSPF   W   W   dB(A)   °F   °F   FF   FF   W   W   dB(A)   °F   °F   FF   FF   FF   FF   FF   F	FAQ18PVJU FCQ18PVJU FLQ18PVJU 18,000  Hermo  13 7.7  *  48/49 23-115 0-115 0-77 7.37 150 98	FAQ24PVJU FCQ24PVJU FHQ24PVJU 24,000 tically sealed swing type compre 13 7.7 * * 49/51 23-115 0-115 0-77 10.57 150 98 - 30-5/16 x 35-7/16 x 12-5/8	FCQ30PVJU FHQ30PVJU  30,000  5507  13  7.7  *  *  51/51  23-115  0-115  0-17  16.27  150  98  150  RXS30HVJU FTX30HVJU 30,000 Hermetically sealed 17  8.3  2,800** 3,900** 54/55  14-115  0-115  5-75	FCQ36MVJU FHQ36MVJU 36,000 Hermetically sealed scro 13 7.7  *  *  58/58 14-115 0-115 0-17 22.5 230 164 52-15/16 x 35-7/ 310 (208 - 23 RXS36HVJU FTX336HVJU 36,000 d swing compressor 16.2 8.3 4,300** 4,200** 54/55 14 - 115 0 - 115 5 - 75	FCQ42MVJU FHQ42MVJU  42,000 Il type compressor 13 7.7  * 58/58 14-115 0-115 0-77 23.3 230 164 16 x 12-5/8 310 OV / 1Ph / 6OH
RZQ24PVJU RZQ30PVJU RZQ36MVJU RZQ42MVJU	Rated Capacity Compressor Type Energy Efficiency Energy Efficiency Power Consumption - Cooling Power Consumption - Heating Sound Pressure Level - Cooling/Heatin Operating Range - Cooling (outdoor-d) (with optional wind baffle) Operating Range - Heating (outdoor-d Operating Range - Heating (outdoor-d Operating Range - Heating (outdoor-d Operation Current - Cooling and Heati Max. Piping Length Max. Height Difference Dimensions (H x W x D) Weight HVJU Heat Pump For use with Model Connects with Rated Capacity Compressor Type Energy Efficiency Energy Efficiency Power Consumption - Cooling (combin Power Consumption - Heating (combin Sound Pressure Level - Cooling/Heatin Operating Range - Cooling (outdoor-d (with optional wind baffle) Operating Range - Heating (outdoor-d	ib)  ib)  ib)  ib)  ib)  ing  i FTXS_HVJU Mo  the with FTXS_HVJU)  ind  id)  ib)  ib)	SEER   HSPF   W   W   dB(A)   °F   °F   A   ft. in.   lbs.   dels   Btu/h   SEER   HSPF   W   W   dB(A)   °F   °F   °F   °F   °F   °F   °F   °	FAQ18PVJU FCQ18PVJU FLQ18PVJU 18,000  Hermo  13 7.7  *  48/49 23-115 0-115 0-77 7.37 150 98	FAQ24PVJU FCQ24PVJU FHQ24PVJU 24,000 tically sealed swing type compre 13 7.7 * * 49/51 23-115 0-115 0-77 10.57 150 98 - 30-5/16 x 35-7/16 x 12-5/8	FCQ30PVJU FHQ30PVJU 30,000  30,000  13 7.7  *  *  51/51 23-115 0-115 0-17 16.27 150 98  150  RXS30HVJU FTX30HVJU 30,000 Hermetically sealed 17 8.3 2,800** 3,900** 54/55 14-115 0-115 5-75 0-75	FCQ36MVJU FHQ36MVJU 36,000 Hermetically sealed scro 13 7.7  *  *  58/58 14-115 0-115 0-17 22.5 230 164 52-15/16 x 35-7/ 310 (208 - 23 RXS36HVJU FTXS36HVJU 36,000 d swing compressor 16.2 8.3 4,300** 4,200** 54/55 14 - 115 0 - 115 5 - 75 0 - 75	FCQ42MVJU FHQ42MVJU 42,000 II type compressor 13 7.7 * * 58/58 14-115 0-115 0-77 23.3 230 164 16 x 12-5/8 310 0V / 1Ph / 60H2
RZQ34PVJU RZQ30PVJU  RZQ36MVJU RZQ42MVJU  Outdoor Units - RXS_	Rated Capacity Compressor Type Energy Efficiency Power Consumption - Cooling Power Consumption - Heating Sound Pressure Level - Cooling/Heatin Operating Range - Cooling (outdoor-dl (with optional wind baffle) Operating Range - Heating (outdoor-dl (with optional wind baffle) Operating Range - Heating (outdoor-dl Operating Range - Heating (outdoor-dl Operating Length Max. Piping Length Max. Piping Length Max. Height Difference Dimensions (H x W x D) Weight HVJU Heat Pump For use with Model Connects with Rated Capacity Compressor Type Energy Efficiency Energy Efficiency Energy Efficiency Power Consumption - Cooling (combin Power Consumption - Heating (combin Sound Pressure Level - Cooling/Heatin Operating Range - Cooling (outdoor-dl operating Range - Leating (outdoor-dl operating Range - Heating (outdoor-dl operation Current - Cooling	ib)  ib)  ib)  ib)  ib)  ing  i FTXS_HVJU Mo  the with FTXS_HVJU)  ind  id)  ib)  ib)	SEER   HSPF   W   W   dB(A)   °F   °F   A   ft. in. lbs.   dels     SEER   HSPF   W   W   W   GB(A)   °F   °F   A   GB(A)   °F   °F   °F   A   A   A   C   FF   C   FF   A   A   C   FF   C   FF   A   C   FF   C   FF   C   FF   C   FF   C   FF   C   FF   A   C   C   C   C   C   C   C   C   C	FAQ18PVJU FCQ18PVJU FLQ18PVJU 18,000  Hermo  13 7.7  *  48/49 23-115 0-115 0-77 7.37 150 98	FAQ24PVJU FCQ24PVJU FHQ24PVJU 24,000 tically sealed swing type compre 13 7.7 * * 49/51 23-115 0-115 0-77 10.57 150 98 - 30-5/16 x 35-7/16 x 12-5/8	FCQ30PVJU FHQ30PVJU 30,000  ssor  13 7.7  *  *  51/51 23-115 0-115 0-77 16.27 150 98   RXS30HVJU FTX30HVJU 30,000 Hermetically sealec 17 8.3 2,800** 3,900** 54/55 14-115 0-115 5-75 0-75 12.2**	FCQ36MVJU FHQ36MVJU 36,000  Hermetically sealed scro 13 7.7  *  *  58/58 14-115 0-115 0-17 22.5 230 164 52-15/16 x 35-7/ 310 (208 - 23  RXS36HVJU FTXS36HVJU 36,000 d swing compressor 16.2 8.3 4,300** 4,200** 54/55 14 - 115 0 - 115 5 - 75 0 - 75 18.8**	FCQ42MVJU FHQ42MVJU 42,000 Il type compressor 13 7.7 * * 58/58 14-115 0-115 0-77 23.3 230 164 16 x 12-5/8 310 0V / 1Ph / 60H:
RZQ24PVJU RZQ30PVJU  RZQ36MVJU RZQ42MVJU  Outdoor Units - RXS_	Rated Capacity Compressor Type Energy Efficiency Power Consumption - Cooling Power Consumption - Heating Sound Pressure Level - Cooling/Heatin Operating Range - Cooling (outdoor-d) (with optional wind baffle) Operating Range - Heating (outdoor-d) Max. Piping Length Max. Height Difference Dimensions (H x W x D) Weight HVJU Heat Pump For use with Model Connects with Rated Capacity Compressor Type Energy Efficiency Energy Efficiency Energy Efficiency Energy Efficiency Fower Consumption - Cooling (combin Power Consumption - Heating (combin Operating Range - Cooling (outdoor-d) Operating Range - Heating (outdoor-d) Operating Current - Cooling Operation Current - Heating	ib)  ib)  ib)  ib)  ib)  ing  i FTXS_HVJU Mo  the with FTXS_HVJU)  ind  id)  ib)  ib)	SEER HSPF W dB(A) °F °F A ft. ft. in. lbs. odels  Btu/h  SEER HSPF W W dB(A) °F  F A A A A	FAQ18PVJU FCQ18PVJU FLQ18PVJU 18,000  Hermo  13 7.7  *  48/49 23-115 0-115 0-77 7.37 150 98	FAQ24PVJU FCQ24PVJU FHQ24PVJU 24,000 tically sealed swing type compre 13 7.7 * * 49/51 23-115 0-115 0-77 10.57 150 98 - 30-5/16 x 35-7/16 x 12-5/8	FCQ30PVJU FHQ30PVJU 30,000  ssor  13 7.7  *  *  51/51 23-115 0-115 0-77 16.27 150 98  150  RXS30HVJU FTXS30HVJU 30,000 Hermetically sealed 17 8.3 2,800** 3,900** 54/55 14-115 0-115 5-75 0-75 12.2** 17.1**	FCQ36MVJU FHQ36MVJU 36,000  Hermetically sealed scro 13 7.7  *  *  58/58 14-115 0-115 0-77 22.5 230 164 52-15/16 x 35-7/ 310 (208 - 23 RXS36HVJU FTXS36HVJU 36,000 d swing compressor 16.2 8.3 4,300** 4,200** 54/55 14-115 0-115 5-75 0-75 18.8** 18.4**	FCQ42MVJU FHQ42MVJU 42,000 II type compressor 13 7.7 * * 58/58 14-115 0-115 0-17 23.3 230 164 16 x 12-5/8 310 0V / 1Ph / 60 Hz
RZQ24PVJU RZQ30PVJU  RZQ36MVJU RZQ42MVJU  Outdoor Units - RXS_	Rated Capacity Compressor Type Energy Efficiency Energy Efficiency Power Consumption - Cooling Power Consumption - Heating Sound Pressure Level - Cooling/Heatin Operating Range - Cooling (outdoor-d) (with optional wind baffle) Operating Range - Heating (outdoor-d Max. Piping Length Max. Height Difference Dimensions (H x W x D) Weight HVJU Heat Pump For use with Model Connects with Rated Capacity Compressor Type Energy Efficiency Energy Efficiency Energy Efficiency Power Consumption - Cooling (combin Power Consumption - Heating (combin Operating Range - Cooling (outdoor-d Operating Range - Cooling (outdoor-d Operating Range - Heating (outdoor-d Operation Current - Heating Max. Piping Length	ib)  ib)  ib)  ib)  ib)  ing  i FTXS_HVJU Mo  the with FTXS_HVJU)  ind  id)  ib)  ib)	SEER HSPF W dB(A) °F °F A ft. in. lbs. dels  Btu/h  SEER HSPF W W GB(A) °F A ft. A ft. A ft. A ft. A GB(A)  SEER HSPF A A A GB(A) F GB	FAQ18PVJU FCQ18PVJU FLQ18PVJU 18,000  Hermo  13 7.7  *  48/49 23-115 0-115 0-77 7.37 150 98	FAQ24PVJU FCQ24PVJU FHQ24PVJU 24,000 tically sealed swing type compre 13 7.7 * * 49/51 23-115 0-115 0-77 10.57 150 98 - 30-5/16 x 35-7/16 x 12-5/8	FCQ30PVJU FHQ30PVJU 30,000  30,000  13 7.7  *  *  *  51/51 23-115 0-115 0-77 16.27 150 98  T50  RXS30HVJU FTXS30HVJU 30,000 Hermetically sealed 17 8.3 2,800** 3,900** 54/55 14 - 115 0 - 115 5 - 75 0 - 75 12.2** 17.1** 100	FCQ36MVJU FHQ36MVJU 36,000  Hermetically sealed scro 13 7.7  *  *  *  58/58 14-115 0-115 0-77 22.5 230 164	FCQ42MVJU FHQ42MVJU 42,000 II type compressor 13 7.7 * * 58/58 14-115 0-115 0-17 23.3 230 164 16 x 12-5/8 310 0V / 1Ph / 60 Hz
RZQ24PVJU RZQ30PVJU  RZQ36MVJU RZQ42MVJU  Outdoor Units - RXS_	Rated Capacity Compressor Type Energy Efficiency Energy Efficiency Power Consumption - Cooling Power Consumption - Heating Sound Pressure Level - Cooling/Heatin Operating Range - Cooling (outdoor-d) (with optional wind baffle) Operating Range - Heating (outdoor-d) Dimensions (H x W x D) Weight HVJU Heat Pump For use with Model Connects with Rated Capacity Compressor Type Energy Efficiency Energy Efficiency Power Consumption - Heating (combin Sound Pressure Level - Cooling (combin Operating Range - Cooling (outdoor-d) Operating Range - Cooling (outdoor-d) Operating Range - Gooling (outdoor-d) Operating Range - Heating (outdoor-d)	ib)  ib)  ib)  ib)  ib)  ing  i FTXS_HVJU Mo  the with FTXS_HVJU)  ind  id)  ib)  ib)	SEER   HSPF   W   dB(A)   °F   A   ft.   ft.   hSEER   HSPF   W   dB(A)   °F   Ft.	FAQ18PVJU FCQ18PVJU FLQ18PVJU 18,000  Hermo  13 7.7  *  48/49 23-115 0-115 0-77 7.37 150 98	FAQ24PVJU FCQ24PVJU FHQ24PVJU 24,000 tically sealed swing type compre 13 7.7 * * 49/51 23-115 0-115 0-77 10.57 150 98 - 30-5/16 x 35-7/16 x 12-5/8	FCQ30PVJU FHQ30PVJU 30,000  30,000  5507  13  7.7  *  *  *  51/51  23-115  0-115  0-77  16.27  150  98  150  RXS30HVJU FTXS30HVJU 30,000 Hermetically sealed 17  8.3  2,800** 3,900** 54/55  14-115  0-115  5-75  0-75  12.2** 17.1** 100 66	FCQ36MVJU FHQ36MVJU 36,000  Hermetically sealed scro 13 7.7  *  *  58/58 14-115 0-115 0-77 22.5 230 164	FCQ42MVJU FHQ42MVJU 42,000 II type compressor 13 7.7 * * 58/58 14-115 0-115 0-17 23.3 230 164 16 x 12-5/8 310 0V / 1Ph / 60 Hz
RZQ34PVJU RZQ30PVJU  RZQ36MVJU RZQ42MVJU  Outdoor Units - RXS_	Rated Capacity Compressor Type Energy Efficiency Energy Efficiency Power Consumption - Cooling Power Consumption - Heating Sound Pressure Level - Cooling/Heatin Operating Range - Cooling (outdoor-d) (with optional wind baffle) Operating Range - Heating (outdoor-d Max. Piping Length Max. Height Difference Dimensions (H x W x D) Weight HVJU Heat Pump For use with Model Connects with Rated Capacity Compressor Type Energy Efficiency Energy Efficiency Energy Efficiency Power Consumption - Cooling (combin Power Consumption - Heating (combin Operating Range - Cooling (outdoor-d Operating Range - Cooling (outdoor-d Operating Range - Heating (outdoor-d Operation Current - Heating Max. Piping Length	ib)  ib)  ib)  ib)  ib)  ing  i FTXS_HVJU Mo  the with FTXS_HVJU)  ind  id)  ib)  ib)	SEER HSPF W dB(A) °F °F A ft. in. lbs. dels  Btu/h  SEER HSPF W W GB(A) °F A ft. A ft. A ft. A ft. A GB(A)  SEER HSPF A A A GB(A) F GB	FAQ18PVJU FCQ18PVJU FLQ18PVJU 18,000  Hermo  13 7.7  *  48/49 23-115 0-115 0-77 7.37 150 98	FAQ24PVJU FCQ24PVJU FHQ24PVJU 24,000 tically sealed swing type compre 13 7.7 * * 49/51 23-115 0-115 0-77 10.57 150 98 - 30-5/16 x 35-7/16 x 12-5/8	FCQ30PVJU FHQ30PVJU 30,000  30,000  5507  13  7.7  *  *  *  51/51  23-115  0-115  0-77  16.27  150  98  150  RXS30HVJU FTXS30HVJU 30,000 Hermetically sealed 17  8.3  2,800** 3,900** 54/55  14-115  0-115  5-75  0-75  12.2** 17.1** 100 66	FCQ36MVJU FHQ36MVJU 36,000  Hermetically sealed scro 13 7.7  *  *  *  58/58 14-115 0-115 0-77 22.5 230 164	FCQ42MVJU FHQ42MVJU 42,000 II type compressor 13 7.7 * * 58/58 14-115 0-115 0-17 23.3 230 164 16 x 12-5/8 310 0V / 1Ph / 60 Hz

<sup>\*</sup> Information not available at time of press

<sup>\*\*</sup> These values are based on 230V

# **SkyAir Controllers and Accessories**

	Individ	lual Zone Co	ntrollers		
		7-Day Programmable Wired Remote Controller BRC1D71 (use with RZQ)	Wireless Remote Controller BRC7C812 BRC7E83	Wired Remote Controller BRC944B2	Wireless Remote Controller ARC452A6 (use with FTXS)
	Model			650	876
N	Io. of Units Controllable	<b>◄</b> 1 Group/1	6 Units —	1 Unit	1 Unit
St	tart/Stop	<b>J</b>	J	1	
0	peration Mode	J	J	J	<b>/</b>
<u>5</u> Te	emperature Setting	J	J	<b>J</b>	
Operation 84	et-Point Range	60°-90°F	60°-90°F	64°-90°F	64°-90°F
ő P	ermit/Prohibit Selection	J			
Fa	an Speed	J	J	<b>J</b>	
А	Airflow Direction	<b>√</b>	J	J	
St	tatus	<b>J</b>	J	J	
N	Nalfunction Flashing	J	J	<b>J</b>	
	Malfunction Content	1	J	<b>J</b>	1
ing.	ilter Sign	<b>J</b>			
Monitoring 6	peration Mode	<b>√</b>	J	J	
§ Te	emperature Setting	<b>J</b>	J	<b>J</b>	<b>J</b>
P	ermit/Prohibit Selection	<b>J</b>			
Fa	an Speed	<b>√</b>	J	J	
Α	Airflow Direction	J	J	J	<b>√</b>
و w	Veekly	7			7
Scheduling	imed Starts/Stops Per Day	5			4
N je	Io. of Weekly Schedules				28
× A	Auto ON/OFF Timer	J	J	J	1
Data <b>E</b> i	rror History				
Fi	ield Setting Mode	J	J		
<u> ا</u>	Group Setting	1			
ē 7	-Day Time Clock	J			J
age 5	-Temperature Setpoints Per Day	J			
Control Management	Ainimum Night Setting	1			
- N	Maximum Day Setting	J			
ontr N	light Set-Back Function	J			
Ŭ H	Iome Leave Function	J			
А	Auto Restart	1		J	1

SPECIFICATIONS OF CABLE (FOR BRC1D71 ONLY)				
TYPE	2-conductor, stranded, non-shielded copper cable / PVC or vinyl jacket			
SIZE	AWG18-2			
TOTAL LENGTH	1,640 ft.			



7-Day Programmable Wired Remote Controller -BRC1D71

Optional Controllers			
Description	Part Number		
Central Remote Controller (Fahrenheit) (An Interface Adaptor KRP928B2S is also required for each indoor unit)	DCS302C71		
Central Remote Controller (Celsius)	DCS302CA61		
Unified ON/OFF Controller (An Interface Adaptor KRP928B2S is also required for each indoor unit)	DCS301C71		
Schedule Timer Controller (An Interface Adaptor KRP928B2S is also required for each indoor unit)	DST301BA61		





FTXS30/36HVJU Indoor Unit Accessories			
Description	Part Number		
Wired Remote Controller (26ft. cord included)	BRC944B2_A08		
Centralized Control Board-Up to 5 Rooms (Wiring adapter KRP413A1S is also required for each indoor unit)	KRC72		
Wiring Adapter for Timer Clock/ Remote Controller (Normal Open Pulse Contact / Normal Open Contact) (Timer Clock and other devices; obtained locally)	KRP413A1S		
Interface Adapter to connect an optional controller	KRP928B2S		
Titanium Apatite Photocatalytic Air-purifying Filter (without frame) (Standard accessory)	KAF970A48		
The Remote Controller Loss Prevention with the Chain	KKF910A4		
Optional Condensate Pump	DACA-CP2-1		
<b>RXS Outdoor Unit Accessories</b>			
Description	Part Number		
Drain Plug (Standard Accessory)	KKP945A4		
Air Direction Adjustment Grille	KPW5E112		

FAQ18/24PVJU Indoor Unit Accessories			
Description	Part Number		
Remote Sensor	KRCS01-1		

Optional Condensate Pump	DACA-CP1-1			
FCQ Indoor Unit Accessories				
Description	Part Number			
65% Calorimeter Filter (FCQ24, FCQ30, FCQ36, FCQ42)	KAFJ552K160			
90% Calorimeter Filter (FCQ24, FCQ30, FCQ36, FCQ42) - MERV 12	KAFJ553K160			
Filter Chamber for above	KDDFP55D160			
Ultra-Long Life Filter	KAFP55D160			
Long Life Replacement Filter (non-woven type)	KAFJ55K160H			

90% Calorimeter Filter (FCQ24, FCQ30, FCQ36, FCQ42) - MERV 12	KAFJ553K160		
Filter Chamber for above	KDDFP55D160		
Ultra-Long Life Filter	KAFP55D160		
Long Life Replacement Filter (non-woven type)	KAFJ55K160H		
Fresh Air Intake Kit without T pipe	KDDP55D160		
Panel Spacer with T pipe	KDBJ55K160W		
Fresh Air Intake Kit	KDDP55D160K		
Remote Sensor	KRCS01-1		
Decoration Panel	BYC125K-W1		
FIIO Indoor IInit Assessaries			

Trig maddi dine Accessories				
Description	Part Number			
Replacement Long-Life Filter (Resin Net)	KAFJ501D160			
L-Type Piping Kit (for Upward Direction)	KHFP5M160			
Remote Sensor	KRCS01-1			
Optional Condensate Pump (FHQ18PVJU, FHQ24PVJU)	DACA-CP1-1			
Optional Condensate Pump (FHQ30PVJU, FHQ36MVJU, FHQ42MVJU)	DACA-CP2-1			

<b>RZQ Outdoor Unit Accessories</b>			
Description	Part Number		
Central Drain Plug	KKPJ5F180		
Fixture for Preventing Overturning	KPT-60B160		
Wire Fixture for Preventing Overturning	K-KYZP15C		
Low ambient wind baffle	KPW5E80		

Electrical			
Description	Part Number		
Wiring Adaptor PCB (FCQ) (interface with aux/primary heater, humidifier, OA damper/fan, etc.)	KRP1B72		
Wiring Adaptor PCB (FHQ) (interface with aux/primary heater, OA damper/fan, etc.)	KRP1B73		
Group Control Adaptor PCB (FHQ) (connects to external BMS)	KRP4A72		
Group Control Adaptor PCB (FCQ) (connects to external BMS)	KRP4A73		
Adaptor PCB Installation Box (FCQ w/ KRP1B72/ KRP4A73) (up to two adapters can be installed in KRP1B98 and only one KRP1B98 is installed in the FCQ)	KRP1B98		
Adaptor PCB Installation Plate (FHQ w/ KRP4A72) (up to two adapters can be installed in KRP1B98 and only one KRP1B98 is installed in the FCQ)	KRP1C93		



#### WARNINGS

- Always use a licensed installer or contractor to install this product. Improper installation can result in water or refrigerant leakage, electrical shock, fire or explosion.
- Use only those parts and accessories supplied or specified by Daikin. Ask a licensed contractor to install those parts and accessories. Use of unauthorized parts and accessories or improper installation of parts and accessories can result in water or refrigerant leakage, electrical shock, fire or explosion.
- Read the User's Manual carefully before using this product. The User's Manual provides important safety instructions and warnings. Be sure to follow these instructions and warnings.

For any inquiries, contact your local Daikin sales office.















Organization: DAIKIN INDUSTRIES, LTD. AIR CONDITIONING MANUFACTURING DIVISION

Scope or Negistration. THE DESIGNATE VIEW OF STREET OF S



DAIKIN INDUSTRIES
(THAILAND) LTD.

Scope of Registration:
THE DESIGN/DEVELOPMENT
AND MANUFACTURE OF AIR
CONDITIONERS AND THE
COMPONENTS INCLUDING
COMPRESSORS USED FOR TH





© 2008 Daikin Industries, Limited.

Daikin®, Daikin AC Absolute Comfort,® and its design, VRV® and REFNET™ are registered trademarks of Daikin Industries, Limited. All rights reserved. LonWorks® and LON® are registered trademarks of Echelon Corporation. BACnet® is a Data Communication Protocol for Building Automation and Control Networks, developed under the auspices of the American Society of Heating, Refrigerating and Air-Conditioning Engineers (ASHRAE).



Daikin AC (Americas), Inc. 1645 Wallace Drive, Suite 110 Carrollton, TX 75006 USA www.daikinac.com 866-4DAIKIN 972-245-1510

Dealer Information

PCSSUSE09-05B